GENERAL REQUIREMENTS

- 1- THE CONTRACTOR SHALL VERIFY ALL DIMENSIONS AND CONDITIONS AT THE SITE AND REPORT ANY DISCREPANCIES TO THE BUILDING AND SAFETY DEPARTMENT. 2-CONTRACTOR SHALL BE FULLY RESPONSIBLE FOR FURNISHING AND INSTALLING ADEQUATE SHORING, BRACING OR ANY OTHER MEANS THAT ARE REQUIRED TO SAFELY EXECUTE ALL WORK.
- 3-DETAILS NOTED AS TYP. OR TYPICAL APPLY IN ALL CASES WHETHER OR NOT
- SPECIFICALLY REFERENCED. 4-ALL WORKMANSHIP AND MATERIALS SHALL CONFORM TO THE REQUIREMENTS OF THE
- 2022 EDITION OF THE CALIFORNIA BUILDING CODE. 5-PIPES AND SLEEVES SHALL NOT BE PLACED IN THE CONCRETE SLAB. OBTAIN APPROVAL FROM BUILDING AND SAFETY SHOULD SUCH INSTALLATION BE
- REQUIRED. 6- SLOPE DRAINAGE 6" WITHIN THE FIRST 10FT. FROM THE FOUNDATION WALL. IF PHYSICAL OBSTRUCTIONS OR LOT LINES PROHIBIT THE 10FT DISTANCE, A 2-5 PERCENT SLOPE SHALL BE PROVIDED TO AN APPROVED ALTERNATIVE METHOD OF DIVERTING THE WATER AWAY FROM THE FOUNDATION. IMPERVIOUS SURFACES SHALL ALSO BE SLOPED A MINIMUM OF 2 PERCENT FOR 10FT AWAY FROM STRUCTURES TO AN APPROVED DRAINAGE WAY. (CRC R401.3)
- 7- PROVIDE EMERGENCY EGRESS EXIT DOOR OR WINDOWS FROM SLEEPING ROOMS THE NET CLEAR WINDOW OPENING AREA SHALL BE A MINIMUM 5.0 SQ.FT. THE MINIMUM WINDOW OPENING SIZE IS 24" CLEAR IN HEIGHT, AND 20" CLEAR IN WIDTH. THE FINISHED SILL HEIGHT IS 44" MAX ABOVE THE FLOOR (CRC R310.1).
- 8- SMOKE ALARMS SHALL RECEIVE THEIR PRIMARY POWER FROM THE BUILDING WIRING. 9-WHERE MORE THAN ONE SMOKE ALARM IS REQUIRED TO BE INSTALLED WITHIN AN INDIVIDUAL DWELLING OR SLEEPING UNIT, THE SMOKE ALARMS SHALL BE INTERCONNECTED IN SUCH A MANNER THAT THE ACTIVATION OF ONE ALARM WILL ACTIVATE ALL OF THE ALARMS IN THE INDIVIDUAL UNIT. 22-PROVIDE ATTIC VENTING
- EQUAL IN AREA TO 1SQ. FT./150SQ.FT. OF ATTIC AREA. 10-EXHAUST FANS PROVIDED FOR HUMIDITY CONTROL SHALL BE ENERGY STAR COMPLIANT AND CONTROLLED BY HUMIDITY CONTROL UNLESS FUNCTION AS A COMPONENT OF A WHOLE HOUSE VENTILATION SYSTEM. THE HUMIDITY CONTROL
- SHALL OPERATE AS FOLLOWS: HUMIDITY CONTROLS SHALL BE CAPABLE OF ADJUSTMENT BETWEEN A a.
- RELATIVE HUMIDITY RANGE OF GREATER THAN OR EQUAL TO 50% TO MAXIMUM OF 80%. THE HUMIDITY CONTROL MAY UTILIZE MANUAL AUTOMATIC MEANS OF ADJUSTMENT, AND
- 11-A HUMIDITY CONTROL MAY BE A SEPARATE COMPONENT TO THE EXHAUST FAN AND IS NOT REQUIRED TO BE INTEGRAL.
- 12-THE PLUMBING FIXTURE AND PLUMBING FITTINGS SHALL MEET THE FLOW
- STANDARDS NOTED BELOW: WATER CLOSET=1.28 GALLONS PER FLUSH MAX a.
- SHOWERHEADS= 1.8 GPM b.
- KITCHEN FAUCETS=1.8 GPM
- LAVATORY FAUCETS=1.5 GPM d.

13-GUTTERS AND DOWNSPOUTS ARE REQUIRED WHEN THE EXPANSION INDEX EXCEEDS

FOUNDATION

1-FOOTINGS AND SLABS: ON FIRM UNDISTURBED NATURAL SOILS OR APPROVED COMPACTED SOILS.

- 2-ALLOWABLE SOIL BEARING FOR CONTINUOUS FOOTINGS: 1,500 PSF UNLESS SUBSTANTIATED OTHERWISE BY A SOILS INVESTIGATION REPORT.
- 3-ISOLATED FOOTINGS: NOT ALLOWED UNLESS SUBSTANTIATED OTHERWISE BY A SOILS INVESTIGATION REPORT.
- 4-ROOF AND AREA DRAINAGE. SHALL BE DIRECTED AWAY FROM THE FOUNDATIONS. 5-CONCRETE TO BE 2,500 PSI NORMAL WEIGHT, WITH TYPE II CEMENT, ASTM C150. 6-ALL REINFORCING BARS SHALL CONFORM TO ASTM A-615, GRADE 60.

WOOD

1-ALL LUMBER SHALL BE DOUGLAS FIR LARCH CONFORMING TO THE STANDARDS OF WCLIB.

2-JOISTS, RAFTERS, SUDS, PLATES AND BLOCKING TO BE No.2 3-BEAMS AND POSTS TO BE No1.

- 4- ALL LUMBER (SILL PLATES, LEDGERS, ETC.) WHICH ARE IN DIRECT CONTACT WITH CONCRETE OR EARTH SHALL BE PRESERVATIVE TREATED WOOD. NEWLY EXPOSED SURFACES RESULTING FROM FIELD CUTTING, BORING OR HANDLING SHALL BE FIELD TREATED IN ACCORDANCE WITH AWPA M-4. USE ONLY SODIUM BORATE
- TREATED WOOD FOR INTERIOR USE. 5-FASTENERS, INCLUDING NUTS AND WASHERS, FOR PRESERVATIVE-TREATED WOOD SHALL BE OF HOT-DIPPED, ZINC-COATED GALVANIZED STEEL, STAINLESS STEEL, SILICON BRONZE OR COPPER. COATING TYPES AND WEIGHTS FOR CONNECTORS IN CONTACT WITH PRESERVATIVE-TREATED WOOD SHALL BE IN ACCORDANCE WITH THE CONNECTOR MANUFACTURER'S RECOMMENDATIONS. IN THE ABSENCE OF MANUFACTURER'S RECOMMENDATIONS, A MINIMUM OF ASTM A653 TYPE G185 ZINC-COATED GALVANIZED STEEL, OR EQUIVALENT, SHALL BE USED.

6-PLUMBING WALLS TO BE FRAMED WITH 2X6 STUDS.

AGING IN PLACE/FALL PREVENTION

- a. Reinforcement for grab bars shall be provided at least one bathroom on the entry level: i. Reinforcement shall be solid lumber
 - ii. Reinforcement shall not be less than 2X8 nominal lumber. iii. Reinforcement shall be located between 32-inches and 391/4-inches above the finished floor flush with the wall framing.
 - iv. Water closet reinforcement shall be installed on both side walls of the fixture, or one side wall and the back wall. 1. Where the water closet is not placed adjacent to a side wall capable of accommodating a grab bar, the bathroom shall have provisions for
 - installation of floor-mounted, foldaway, or similar alternate grab bar reinforcements. v. Shower reinforcement shall be continuous where wall framing is provided.
 - 1. Reinforcement shall not be required in wall framing for pre-fabricated shower enclosures and bathtub wall panels with integral factory-installed grab bars or when factory-installed reinforcement for grab bars is provided
 - vi. Bathtub and combination bathtub/shower reinforcement shall be continuous on each end of the bathtub and the back wall. Additionally, back wall reinforcement for a lower grab bar shall be provided with the bottom edge located no more than
- 6-inches above the bathtub rim." b. Add this note to the plans: "Documentations for grab bar reinforcement by information and/or drawings identifying the location of grab bar reinforcement shall be placed in the operation and maintenance manual.
- c. Electrical receptacle outlets, switches and controls intended to be used by occupants shall be located no more than 48-inches measured from the top of the outlet box and not
- less than 15-inches measured from the bottom of the outlet box above the finish floor. d. At least one bathroom and one bedroom on the entry level of a single-story dwelling shall provide a doorway with a net clear opening not less than 32-inches measured with the
- door positioned at an angle of 90 degrees from the closed position. e. At least one bathroom and one bedroom on the second or third floor of a two- or threestory dwelling shall provide a doorway with a net clear opening not less than 32-inches
- measured with the door positioned at an angle of 90 degrees from the closed position if a bathroom or bedroom is not located on the entry level. f. Doorbell buttons or controls shall not exceed 48-inches above exterior floor or landing, measured from the top of the doorbell button assembly.

NAILING SCHEDULE

THE CONNECTIONS LISTED BELOW ARE THE MINIMUM PERMISSIBLE. USE COMMON WIRE NAILS FOR ALL NAILED CONNECTIONS. WHERE POSSIBLE, NAILS DRIVEN PERPENDICULAR TO THE GRAIN SHALL BE USED INSTEAD OF TOE NAILS. SEE THE DRAWINGS FOR ADDITIONAL NAILING REQUIREMENTS.

JOIST TO SILL (PLATE) OR GIRDER, TOENAIL	3-8d
BRIDGING TO JOIST, TOENAIL EACH END	2-8d
1"x6" SUBFLOOR OR LESS TO EACH JOIST, FACE NAIL	2-8d
2" SUBFLOOR TO JOIST OR GIRDER, BLIND AND FACE	NAIL 2-16d
SOLE PLATE TO JOIST OR BLOCKING:	
TYPICAL FACE NAIL	16d 0 16"0.C.
BRACED WALL PANELS	3-16d 016"0.C.
TOP PLATE TO STUD END NAIL	2-16d

OP PLAIE TO STUD, END NAIL STUD TO SOLE PLATE: TOENAIL

END NAIL DOUBLE STUDS, FACE NAIL

DOUBLED TOP PLATES: TYPICAL FACE NAIL LAP SPLICE

BLOCKING BETWEEN JOISTS OR RAFTERS TO TOP PLATE RIM JOIST TO TOP PLATE, TOENAIL

TOP PLATES, LAPS AND INTERSECTIONS, FACE NAIL CONTINUOUS HEADER, TWO PIECES (ALONG EDGE)

CEILING JOISTS TO PLATE, TOENAIL

CONTINUOUS HEADER TO STUD, TOENAIL

CEILING JOISTS, LAPS OVER PARTITIONS, FACE NAIL CEILING JOISTS TO PARALLEL RAFTERS. FACE NAIL RAFTER TO PLATE. TOENAIL

1" DIAG. BRACE TO EACH STUD AND PLATE. FACE NAIL 1"x8" SHEATHING OR LESS TO EACH BEARING, FACE NAIL 3-8d WIDER THAN 1"x8" SHEATHING TO EACH BEARING, FACE

BUILT-UP CORNER STUDS

BUILT-UP GIRDERS AND BEAMS (FACE NAIL AT TOP AND BOTTOM STAGGERED ON OPPOSITE SIDES)

BUILT-UP GIRDERS AND BEAMS (FACE NAIL AT ENDS AND AT EACH SPLICE)

2" PLANKS, EACH END AND EACH BEARING LEDGER STRIP, FACE NAIL AT EACH JOIST

TITLE 24 ENERGY REQUIREMENTS

1. ALL LUMINAIRES MUST BE HIGH EFFICACY (150.0(K)1A) 2. RECESSED DOWNLIGHT LUMINAIRES IN INSULATED CEILINGS MUST MEET FIVE REQUIREMENTS (150.0(K)1C):

THEY MUST BE RATED FOR DIRECT INSULATION CONTACT (IC). THEY MUST BE CERTIFIED AS AIRTIGHT (AT) CONSTRUCTION.

THEY MUST HAVE A SEALED GASKET OR CAULKING BETWEEN THE HOUSING AND CEILING TO PREVENT FLOW OF HEATED OR COOLED AIR OUT OF LIVING AREAS AND INTO THE CEILING CAVITY

HARDWIRED BALLASTS OR DRIVERS, ALLOW BALLAST OR DRIVER MAINTENANCE AND REPLACEMENT TO BE READILY ACCESSIBLE FROM BELOW THE CEILING WITHOUT REQUIRING CUTTING HOLES IN CEILING.

THEY MAY NOT CONTAIN A SCREW BASE SOCKETS IN BATHROOMS, GARAGES, LAUNDRY ROOMS, AND UTILITY ROOMS, AT LEAST ONE LUMINAIRE IN EACH OF THESE SPACES SHALL BE CONTROLLED BY A VACANCY SENSOR OR OCCUPANT SENSOR PROVIDED THE OCCUPANT SENSOR IS INITIALLY PROGRAMMED LIKE A VACANCY

SENSOR (MANUAL-ON OPERATION), (150.0(K)2I) 3. JOINT APPENDIX A (JA8) CERTIFIED LAMPS SHALL BE CONSIDERED HIGH EFFICACY. JA8 COMPLIANT LIGHT SOURCES SHALL BE CONTROLLED BY A VACANCY SENSOR OR DIMMER. (EXCEPTION: <70SF CLOSETS AND HALLWAY) (150.0(K)2K) 4. UNDER-CABINET LIGHTING SHALL BE SWITCHED SEPARATELY FROM OTHER

LIGHTING SYSTEMS. (150.0(K)2L) 5. ALL EXTERIOR LIGHTING SHALL BE HIGH EFFICACY, BE CONTROLLED BY A MANUAL ON/OFF SWITCH AND HAVE ONE OF THE FOLLOWING CONTROLS (THE MANUAL SWITCH SHALL NOT OVERRIDE THE AUTOMATIC CONTROL DEVICE): (150.0(K)3A) PHOTO-CONTROL AND MOTION SENSOR

PHOTO-CONTROL AND AUTOMATIC TIME SWITCH CONTROL ASTRONOMICAL TIME CLOCK CONTROL TURNING LIGHTS OFF DURING THE DAY 7. ALL HIGH EFFICACY LIGHT FIXTURES SHALL BE CERTIFIED AS "HIGH-EFFICACY"

LIGHT FIXTURES BY THE CALIFORNIA ENERGY COMMISSION. 8. CONTRACTOR SHALL PROVIDE THE HOMEOWNER WITH A LUMINAIRE SCHEDULE GIVING THE LAMPS USED IN THE LUMINAIRES INSTALLED. (10-103(B)) 9. THE NUMBER OF BLANK ELECTRICAL BOXES MORE THAN 5 FEET ABOVE THE FINISHED FLOOR SHALL NOT BE GREATER THAN THE NUMBER OF BEDROOMS. THESE ELECTRICAL BOXES MUST BE SERVED BY A DIMMER, VACANCY SENSOR, OR FAN SPEED CONTROL. (150(K)1B) 10. PROVIDE A GASKET/ INSULATION ON ALL INTERIOR ATTIC/UNDER-FLOOR ACCESSES.

(110.7)

11. PROVIDE VERIFICATION ON THE PLANS HOW THE BUILDING WILL MEET THE MINIMUM VENTILATION AND ACCEPTABLE INDOOR AIR QUALITY REQUIREMENTS PER ASHRAE STANDARD 62.2. WINDOW OPERATION IS NOT A PERMISSIBLE METHOD OF PROVIDING THE WHOLE BUILDING VENTILATION AIRFLOW REQUIRED. THIS IS SUBJECT TO HERS TESTING. THE FOLLOWING LABEL MUST BE ATTACHED TO THE FAN SWITCH: "TO MAINTAIN MINIMUM LEVELS OF OUTSIDE AIR VENTILATION REQUIRED FOR GOOD HEALTH, THE FAN CONTROL SHOULD BE ON AT ALL TIMES WHEN THE BUILDING IS OCCUPIED, UNLESS THERE IS SEVERE OUTDOOR AIR CONTAMINATION." (CALIFORNIA ENERGY CODE 150.0(O)) A MINIMUM 100 CFM INDOOR AIR QUALITY FAN IS REQUIRED IN THE KITCHEN AND SHALL BE HERS VERIFIED.

12. MINIMUM 50 CFM INDOOR AIR QUALITY FAN IS REQUIRED AT BATHROOMS. 13. THERMOSTATS. ALL HEATING OR COOLING SYSTEMS, INCLUDING HEAT PUMPS, NOT CONTROLLED BY A CENTRAL ENERGY MANAGEMENT CONTROL SYSTEM (EMCS) SHALL HAVE A SETBACK THERMOSTAT, AS SPECIFIED IN SECTION 110.2(C)

ELECTRICAL/PLUMBING/MECHANICAL

No electrical panels in closets or bathrooms. Maintain a clearance of 36" inches in front of panels, 30" wide or width of equipment and 6'-6" high for headroom. (CEC 110.26) 2. Provide a minimum 3 lug intersystem bonding bus bar at the main electrical service.(CEC 250.94)

3. A concrete-encased electrode (ufer) consisting of 20' of rebar or #4 copper wire placed in the bottom of a footing is required for all new construction. (CEC 250.52(A) (3)) Bond all metal gas and water pipes to ground. All ground clamps shall be accessible and of an approved type. (CEC 250.104)

4. All 15/20 ampere receptacles installed per CEC 210.52 shall be listed tamper-resistant receptacles. (CEC 406.12) 5. All branch circuits supplying 15/20 ampere outlets in family rooms, dining rooms, living

rooms, parlors, libraries, dens, bedrooms, sunrooms, recreation rooms, closets, hallways, kitchens, laundry room or similar rooms/areas shall be protected by a listed combination type arc-fault circuit interrupter. (CEC 210.12)

6. Provide a minimum of one 20A circuit to be used for the laundry receptacle. (CEC210.11(C)(2)) Provide a minimum of one 20A circuit for bathroom receptacle outlets. (CEC 210.11(C)(3)

Provide at least 1 outlet at porches and within 3' of the outside of each bathroom basin. (CEC 210.52 (D), (F) &(G)).

8. All dwellings must have one exterior outlet at the front and the back of the dwelling. (CEC 210.52(E))

9. At least one wall switched lighting outlet or fixture shall be installed in every habitable room, bathroom, hallways, stairways, attached garages and detached garages with electrical power, equipment spaces (attics, basements, etc.). (CEC 210.70) 13. Kitchens, dining rooms, pantries, breakfast nooks, and similar areas must have a minimum of two 20A circuits. Kitchen, pantry, breakfast nooks, dining rooms, work surfaces and similar areas counter outlets must be installed in every counter space 12" inches or wider, not greater than 4' o.c., within 24" inches of the end of any counter space and not higher than 20" above counter. (CEC 210.52 (C)) Island counter spaces shall have at least 1 receptacle outlet unless a range top or sink is installed than 2 receptacles may be required. 1 receptacle is required for peninsular counter spaces. Receptacles shall be located behind kitchen sinks if the counter area depth behind the sink is more than 12" for straight counters and 18" for corner installations. (CEC Figure 210.52(C)(1)) 10. The main service disconnect shall have a rating of not less than 100 amps. C.E.C. Article 230.79(C).

11. Receptacles shall be installed at 12' o.c. maximum in walls starting at 6' maximum from the wall end. Walls longer than two feet shall have a receptacle. Hallway walls longer than 10 ft. shall have a receptacle in hallways. (CEC 210.52(A))

12. Receptacles shall not be installed within or directly over a bathtub or shower stall. (CEC 406.9(C) Light pendants, ceiling fans, lighting tracks, etc. shall not be located within 3ft horizontally and 8ft vertically above a shower and/or bathtub threshold. (CEC 410.10(D))

13. All lighting/fan fixtures located in wet or damp locations shall be rated for the application. (CEC 410.10) 14. GFCI outlets are required: for all kitchen receptacles that are designed to serve

countertop surfaces, dishwashers, bathrooms, in under-floor spaces or below grade level, in unfinished basements, crawl space lighting outlets, in exterior outlets, within 6' of a laundry/utility/wet bar sinks, laundry areas, and in all garage outlets including outlets dedicated to a single device or garage door opener. (CEC 210.8)

15. All 15/20 ampere receptacles in wet locations shall have in-use (bubble) covers installed. All receptacles in wet locations shall also be listed weather-resistant type. (CEC 406.9(B)(1)) 16. ABS piping shall not be exposed to direct sunlight unless protected by water based synthetic latex paints. (CPC 312.13)

17. PVC piping shall not be exposed to direct sunlight unless protected by water based synthetic latex paint, .04" thick wrap or otherwise protected from UV degradation. (CPC 312.14)

18. Underground water supply lines shall have a 14 awg blue tracer wire. (CPC 604.10.1) 19. Showers and tubs with showers require a non- absorbent surface up to 6' above the floor. (CRC R307.2) Minimum shower receptor slope is 1/8" per foot. (CPC 408.5) Provide curtain rod or door a minimum of 22" in width. (CPC 408.5). 20. Provide pressure relief valve with drain to outside for water heater. (CPC 504.6) Provide

seismic strapping in the upper and lower third of the water heater a minimum of 4" above controls. (CPC 507.2) The water heater shall be of an instantaneous type or the following shall be provided (new construction only) (CEC 150(n)): A 120V receptacles provided within 3ft; A category III or IV vent, or a straight (without bends) Type B vent; Condensate drain that is no more than 2 inches higher than the base of the water heater; Gas supply line with a minimum 200,000 Btu/hr dedicated capacity for the water heater; A dedicated 120/240, 3 wire circuit with 10AWG wire to a receptacle out- let within 3' of the water heater. The unused conductor shall be electrically isolated and have a reserved circuit breaker space. Both ends of the conductor shall be labeled "spare" and be electrically isolated. A reserve single-pole circuit breaker space

near this circuit labeled "Future 240V Use." (CEC 150.0(n)) 21. Domestic hot water lines shall be insulated. Insulation shall be the thickness of the pipe diameter up to 2" in size and minimum 2" thickness for pipes larger than 2" in diameter. (CPC

609 11) 22. Provide anti-siphon valves on all hose bibs. (CPC 603.5.7) Shall be protected by a onremovable hose bib-type vacuum breaker installed not less than 6 inches (152 mm) above

the highest point of usage located on the discharge side of the last valve. 23. Provide combustion air for all gas fired appliances per CMC Chapter 7.

24. Gas vents passing through an insulated assembly shall have a metal insulation shield a minimum 2" above insulation. (CMC 509.6.2.7) 25. Gas water heater and furnace are not allowed in areas opening into bathrooms, closets or bedrooms unless installed in a closet equipped with a listed gasketed door assembly and a

listed self-closing device with all combustion air obtained from the outdoors. (CPC 504) 26. Exhaust openings terminating to the outdoors shall be covered with a corrosion resistant screen $\frac{1}{4}$ - $\frac{1}{2}$ in opening size (not required for clothes dryers). (CMC 502.1)

27. Vent dryer to exterior of building (not to under-floor area). The vent diameter shall not be less than 4 inches nominal (100 mm), and the thickness shall be not less than 0.016 of an inch (0.406 mm). exhaust ducts shall not exceed a total combined horizontal and vertical length of 14 feet (4267 mm), including two 90 degrees (1.57 rad) elbows. clearances: installed air

conditioner and heat pump outdoor condensing units shall have a clearance of at least 5 feet (1.5 meters) from the outlet of any dryer vent. Vents shall terminate a minimum of 3' from the property line and any opening into the building. (C MC 504.4.2) 28. Provide minimum 100 square inches make-up air for clothes dryers installed in closets. (CMC 504 4 1(1))

29. Heating system is required to maintain 68 degrees at 3 ft. above floor level and 2ft from exterior walls in all habitable rooms. (CRC R303.10)

2-16d

4-8d

2-16d

16d **024***0.C.

16d **0**16"0.C.

3-8d

2-16d

3-8d

4–8d

3–16d

3–16d

3-8d

2-8d

3**-8**d

16d **Q**24^{*}0.C.

20d **0**32^{*}0.C.

2-20d

2-16d

3–16d

16-16d

8d 06"0.C.

16d **0**16"0.C.

Building Permit Set - Not for Construction Before Issuance of Ventura County Building Permit and Stamped Approved and Signed by Ventura County Building and Safety

SHEET IN	DEX
----------	-----

1.1	GENERAL NOTES
	OWNER-SUPPLIED SITE PLAN
1.2	TYPICAL DETAILS
2.1	FLOOR AND ROOF PLANS, SECTION
2.2	FOUNDATION AND ROOF FRAMING PLANS
3.1	ELEVATIONS
4 .1	DETAILS
GN1	GREEN BUILDING NOTES
GN2	GREEN BUILDING NOTES
APPENDIX	CA ENERGY COMPLIANCE

PROJECT DATA

OWNER: _____

ADDRESS: _____ SCOPE: (FARM WORKER DWELLING / ACCESSORY DWELLING UNIT) OCCUPANCY: R-3 CONSTRUCTION TYPE: V - B SPRINKLERS (NFPA 13-D): _____ FIRE HAZARD SEVERITY ZONE: _____

SOIL DATA EXPANSION INDEX (E.I.): 91-130 FOR 700 SF AND 900 SF PLANS _____ PER GEOTECHNICAL REPORT FOR 1188 SF PLAN

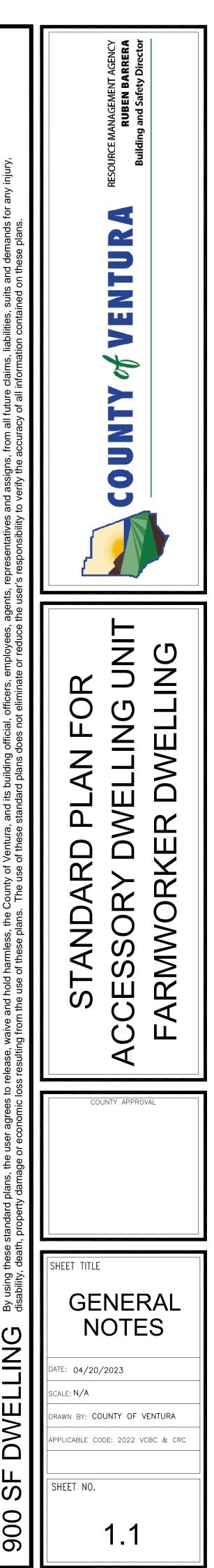
SEISMIC AND WIND DATA WIND EXPOSURE: EXPOSURE C WIND SPEED (ULT): 95 MPH (CATEGORY II)

STRUCTURAL DATA ROOF DEAD LOAD: 15 PSF (6 PSF MAX. LIGHT-WEIGHT TILE ROOF) ROOF LIVE LOAD: 20 PSF ELEVATION _____ FEET NOTE: THIS PLAN CANNOT BE USED ABOVE 4000' ELEVATION.

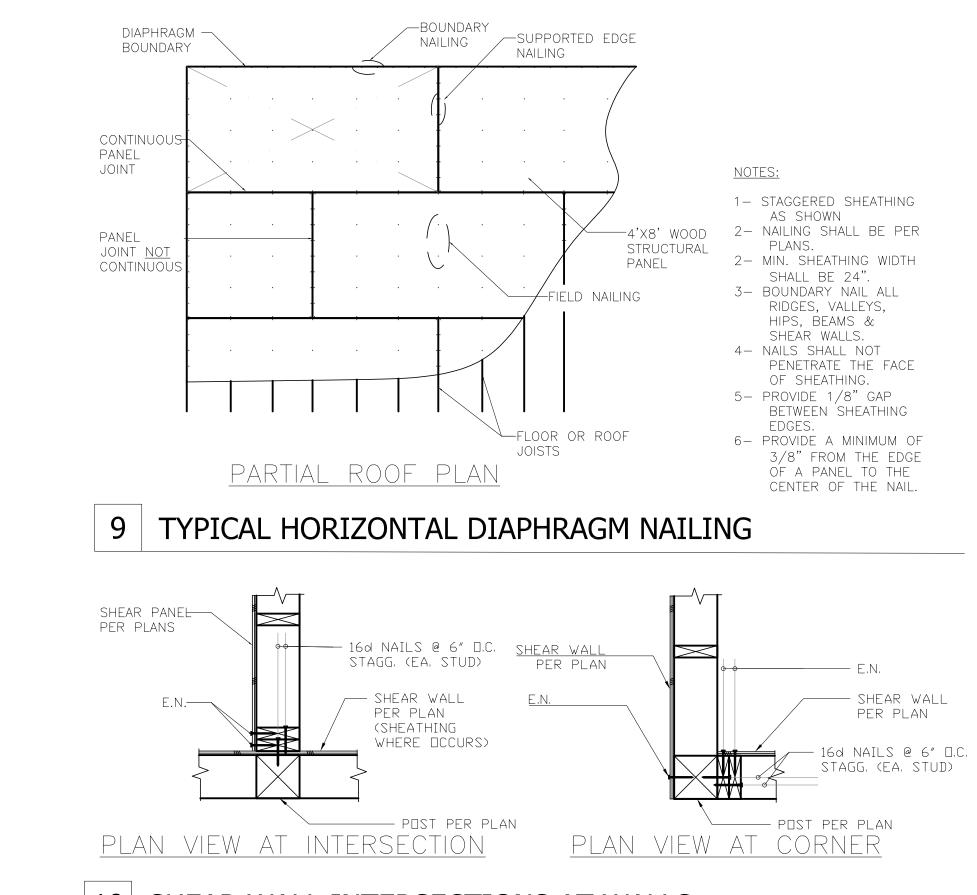
CALIFORNIA ENERGY CODE INFORMATION FRONT ORIENTATION: _____ CLIMATE ZONE: _____ (SEE SPECIAL REQUIREMENTS FOR CZ= 3 AND 16)

FLOOD DATA FLOOD ZONE: DESIGN FLOOD ELEVATION: _

PHOTOVOLTAIC SYSTEM REQUIRED. REFER TO ENERGY DESIGN FOR SIZE AND ORIENTATION.

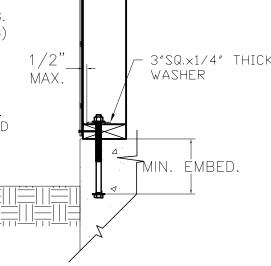


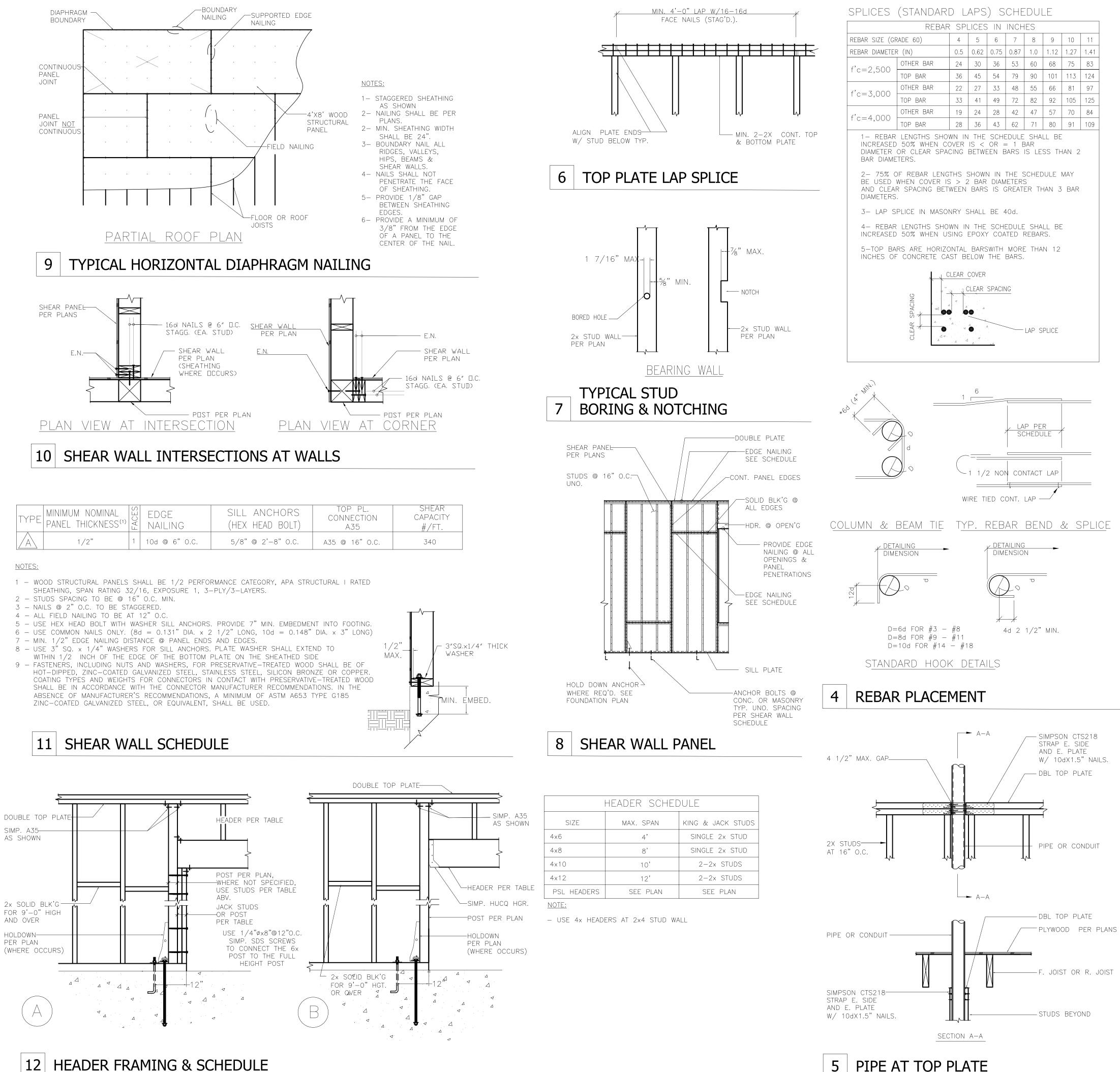
C



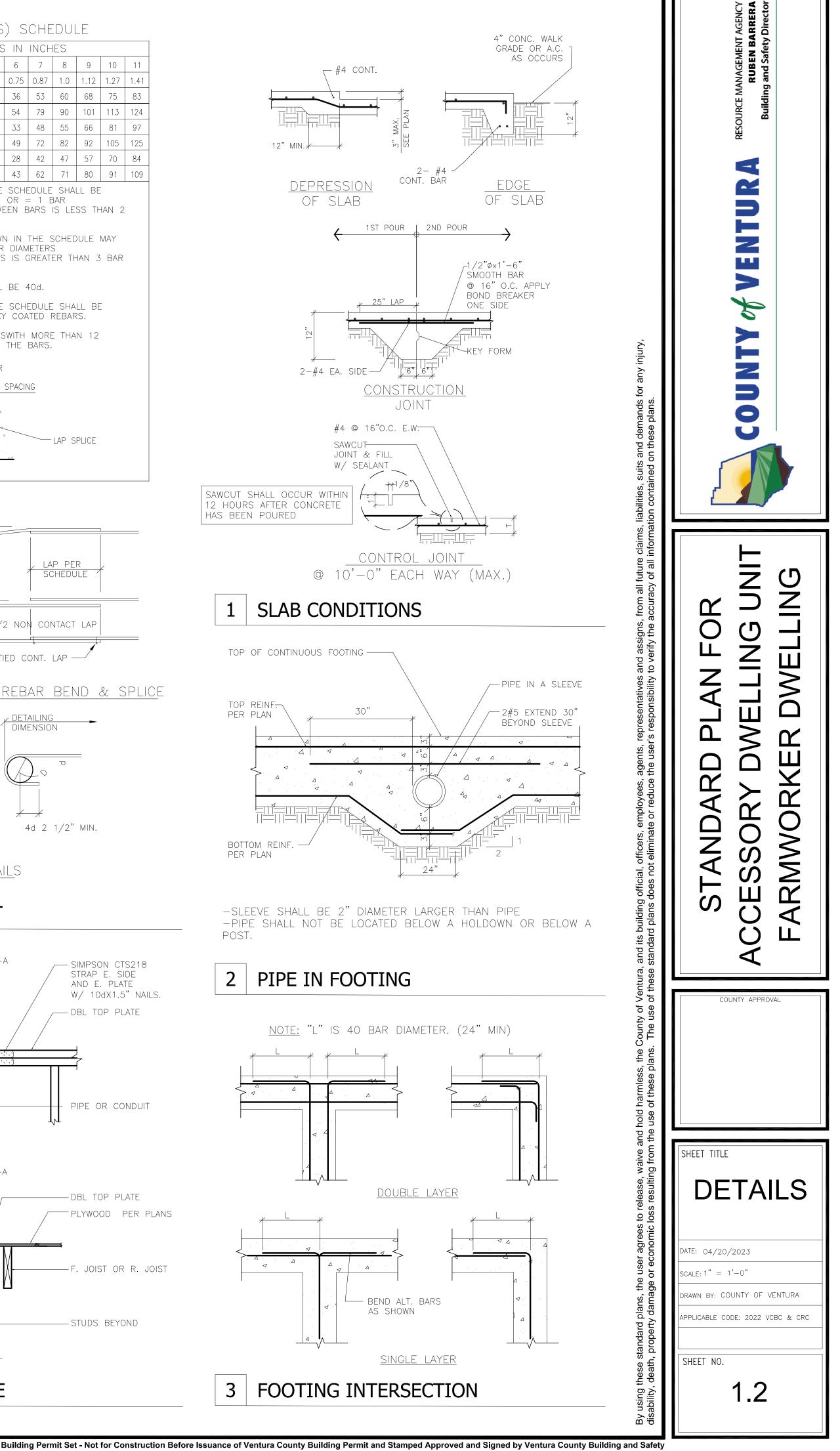
TYPE	MINIMUM NOMINAL PANEL THICKNESS ⁽¹⁾	FACES	EDGE NAILING	SILL ANCHORS (HEX HEAD BOLT)	TOP PL. CONNECTION A35	SHEAR CAPACITY #/FT.
	1/2"	1	10d @ 6"O.C.	5/8"@ 2'-8"O.C.	A35 @ 16"O.C.	340

- WITHIN 1/2 INCH OF THE EDGE OF THE BOTTOM PLATE ON THE SHEATHED SIDE HOT-DIPPED, ZINC-COATED GALVANIZED STEEL, STAINLESS STEEL, SILICON BRONZE OR COPPER. SHALL BE IN ACCORDANCE WITH THE CONNECTOR MANUFACTURER RECOMMENDATIONS. IN THE ABSENCE OF MANUFACTURER'S RECOMMENDATIONS, A MINIMUM OF ASTM A653 TYPE G185 ZINC-COATED GALVANIZED STEEL, OR EQUIVALENT, SHALL BE USED.



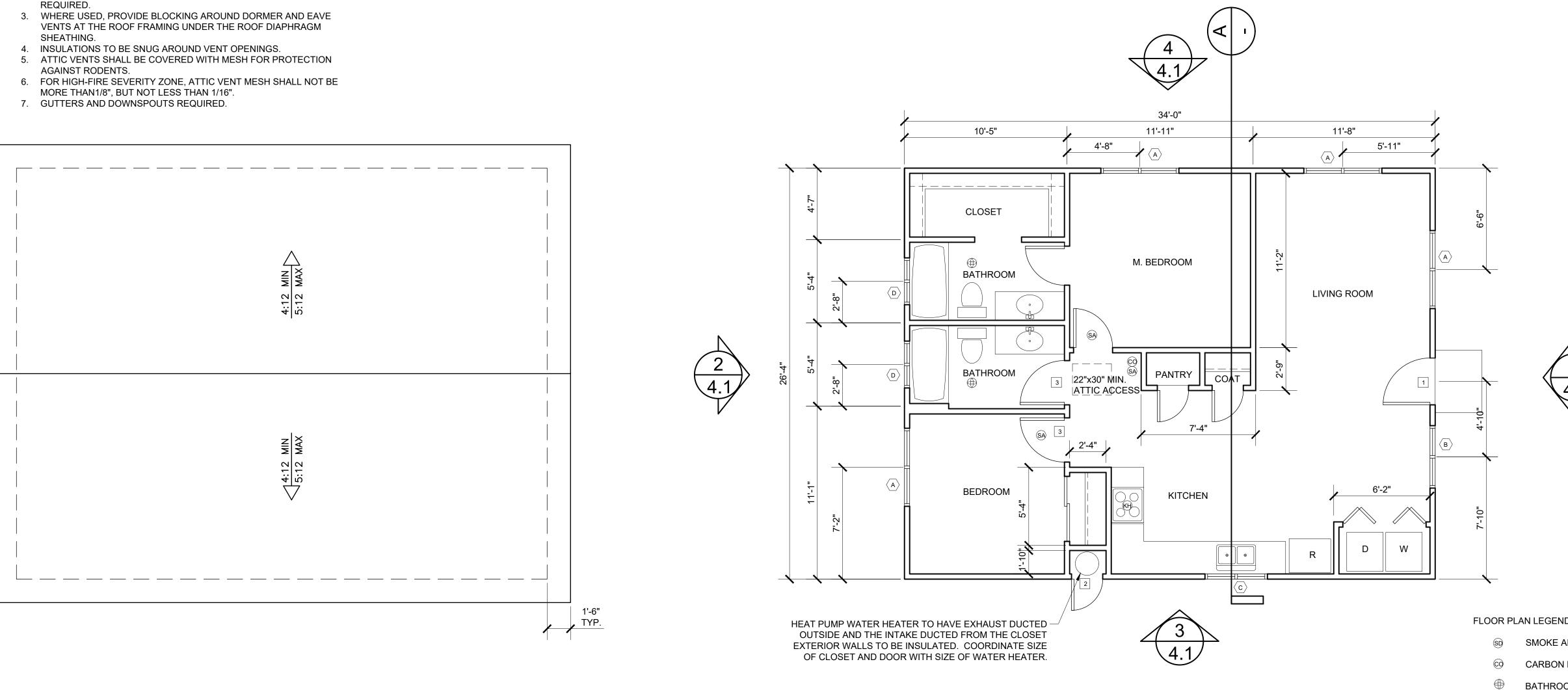


5 PIPE AT TOP PLATE



ROOF NOTES

- 1. CLASS 'A' ASPHALT SHINGLE ROOFING (ICC-ESR 1389) OR CONCRETE TILE ROOF (6psf MAX. IAPMO 1990)
- 2. PROVIDE RECTANGLE VENT AT EACH GABLE END. ADDITIONAL VENTS WILL BE REQUIRED TO MEET ROOF VENTILATION REQUIREMENTS. 900 SF/150 = 6 SF MIN. NET FREE VENT AREA
- VENTS AT THE ROOF FRAMING UNDER THE ROOF DIAPHRAGM SHEATHING.
- AGAINST RODENTS.
- MORE THAN1/8", BUT NOT LESS THAN 1/16".



ROOF PLAN

WINDOW AND DOOR SCHEDULE

SYMBOL	TYPE	SIZE (W x H)	OPERATION	REMARKS
A	WINDOW	5'-0"x4'-0"	SLIDING	*
В	WINDOW	4'-0"x5'-0"	SLIDING	*
C	WINDOW	4'-0"x3'-0"	SLIDING	*
	WINDOW	3'-0"x2'-0"	SLIDING	*
1	DOOR	3'-0"x6'-8"		
2	DOOR	2'-0"x6'-8"		HI/LO LOUVERS
3	DOOR	2'-10"x6'-8"		**

* USE DUAL TEMPERED GLAZING IN HIGH FIRE HAZARD AREAS
 ** REQUIRED WIDTH BASED ON CRC R327.1 "AGING IN PLACE"

FENESTRATION VALUES

CLIMATE ZONE 6:	U-FACTOR = 0.30	SHGC = 0.23
CLIMATE ZONE 9:	U-FACTOR = 0.25	SHGC = 0.15
CLIMATE ZONE 16:	U-FACTOR = 0.25	SHGC = 0.40

ALL-ELECTRIC RESIDENTIAL BUILDING

VCBC SECTION 4.509 AMENDMENT TO THE CA GREEN BUILDINGS STANDARDS CODE "REDUCTION OF GREEN HOUSE GASE

ALL NEWLY CONSTRUCTED DWELLINGS SHALL BE ALL-ELECTRIC BUILDINGS HAVING NO NATUBAL GAS BURNING APPLIANCES OR EQUIPMENT. EXCEPTIONS INCLUDE THE FOLLOWING ITEMS: FIREPLACES, FIRE PITS, OUTDOOR COOKING GRILLS AND BARBECUES, POOLS AND SPAS, AND STANDBY GENERATORS.

MECHANICAL AND PLUMBING NOTES

FOR ALL UNITS.

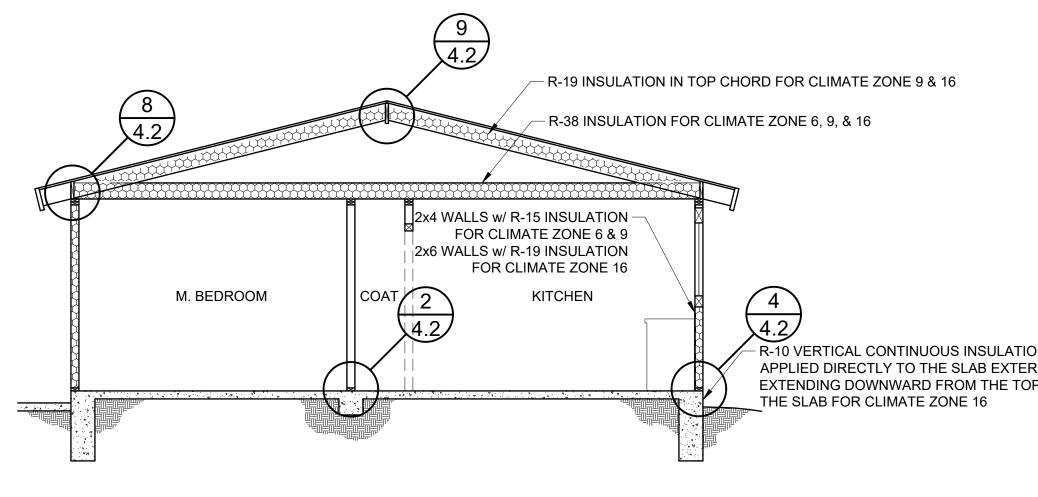
PERFORMANCE T24*

NEAA RATED HEAT PUMP WATER HEATER TO BE LOCATED INSIDE THE CONDITIONED ENVELOPE.

ALL HOT WATER PIPES TO BE INSULATED (HERS)

FLOOR PLAN

- INDOOR FAN-COIL AND OUTDOOR CONDENSER DUCTLESS HEAT-PUMP TO BE LOCATED AND CALLED OUT ON THE FLOOR PLAN.
- A 1-TON, CODE MINIMUM EFFICIENCY SPECIFICATION WAS USED
- *ALTERATIONS IN QUANTITY OR TONNAGE REQUIRED A REVISED
- VARIABLE CAPACITY HEAT PUMP COMPLIANCE OPTION TAKEN, VERIFIED PER VCHP STAFF REPORT, APPENDIX B, AND RA3
- SEE ENERGY FORMS FOR EQUIPMENT SIZING.



SECTION A

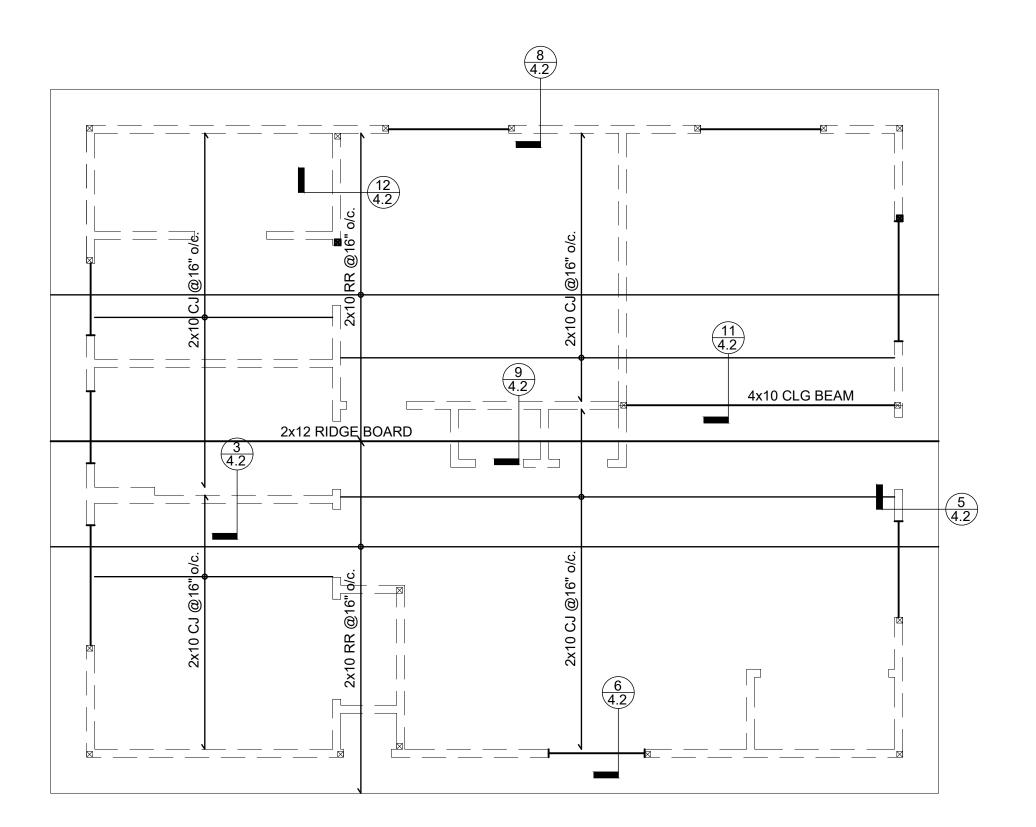
	s, liabilities, suits and demands for any injury, lation contained on these plans.	
AN LEGEND: SMOKE ALARM CARBON MONOXIDE ALARM BATHROOM FAN WHOLE HOUSE FAN KITCHEN EXHAUST FAN WINDOW DOOR	uilding official, officers, employees, agents, plans does not eliminate or reduce the use	S I ANDARD PLAN FOR ACCESSORY DWELLING UNIT FARMWORKER DWELLING
TE ZONE 9 & 16 16	I hold harmless, the County of Ventura, e use of these plans. The use of these	COUNTY APPROVAL
L CONTINUOUS INSULATION ECTLY TO THE SLAB EXTERIOR, OWNWARD FROM THE TOP OF R CLIMATE ZONE 16	By using these standard plans, the user agrees to release, wai disability, death, property damage or economic loss resulting frequence of the user agrees to release, wai of the user agrees to	TITLE 900 SF 900 SF 900 SF 900 SF 900 SF 900 SF 1/4 " = 1'-0" BY: COUNTY OF VENTURA ABLE CODE: 2022 VCBC & CRC 1 NO. 2.1

ŴĤ

КH

1 DOOR





ROOF FRAMING PLAN

ROOF SHEATHING

ROOF: 15/32 PERFORMANCE CATEGORY, APA STRUCTURAL I RATED SHEATHING, 40/20, EXPOSURE 1.

NAILING: 10d @ 6" O.C. @ BOUNDARIES AND SUPPORTED EDGES, 12" O.C. FIELD. UNBLOCKED. ALL NAILS ARE COMMON.

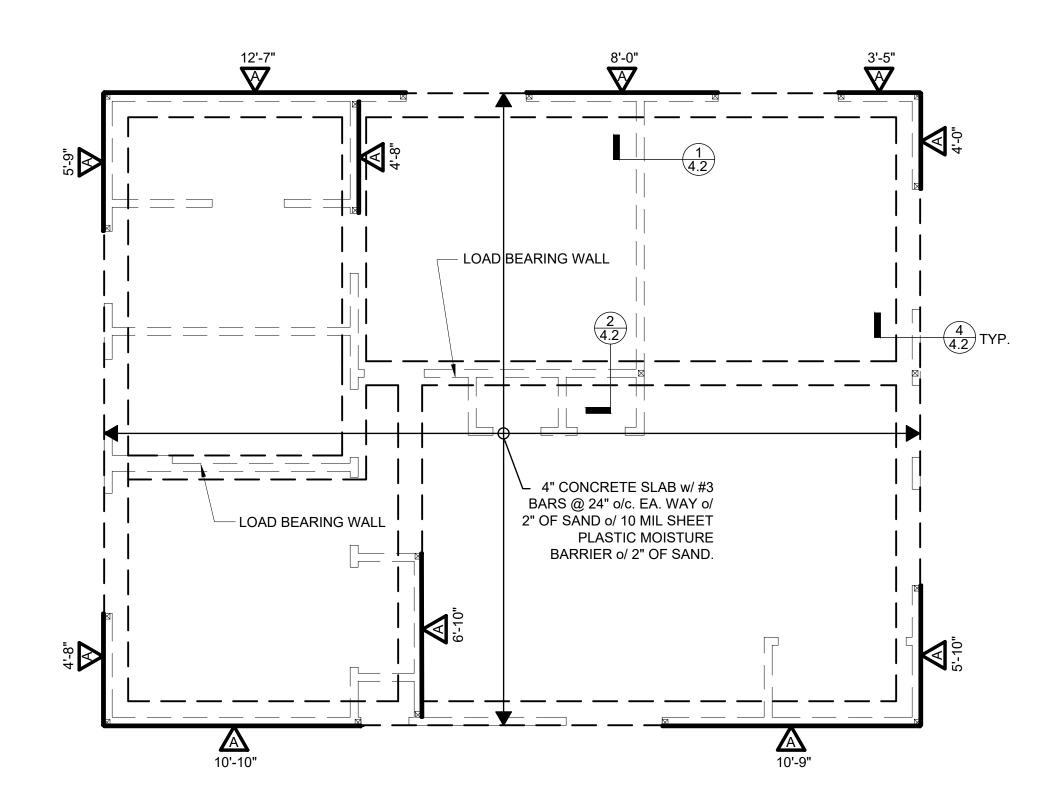
LEGEND

$ = = 2 \times 4@16" \text{ o/c WALL} $ $ 2 \times 6@16" \text{ o/c AT PLUMBING WALLS} $
SHEAR WALL (SHT'G PER SCHEDULE)

CEILING JOISTS PER PLAN

NOTES

- FOR SHEAR WALL SCHEDULE SEE 1/1.2
 FOR HEADERS FRAMING AND SCHEDULE SEE 8/1.2 (U.N.O.).
 NEW EXTERIOR WALLS SHALL BE SHEATHED WITH 15/32" PLYWOOD AND NAILED W/ 10d @ 6", 12". (U.N.O.)
 HOLD-DOWNS SHALL BE RE-TIGHTENED PRIOR TO COVERING THE WALL FRAMING.
- 5. MANUFACTURED ROOF TRUSSES ARE ALLOWED IN LIEU OF FRAMING SHOWN. SUBMIT TRUSS PLAN AND CALCULATIONS FOR REVIEW BY BUILDING AND SAFETY.



NOTE:

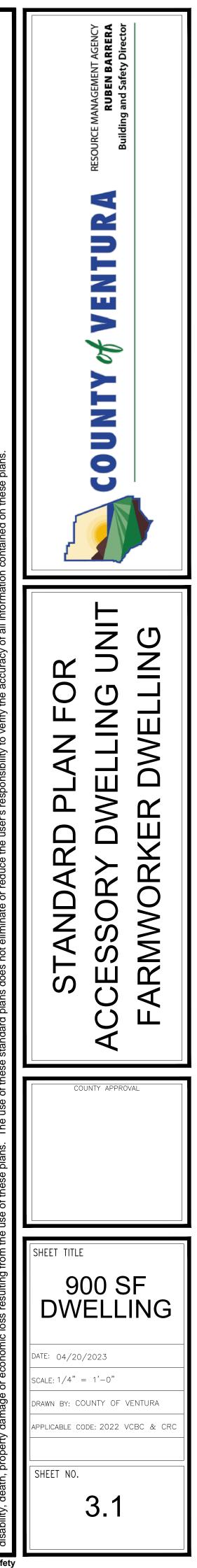
FOUNDATION PLAN

LEGEND

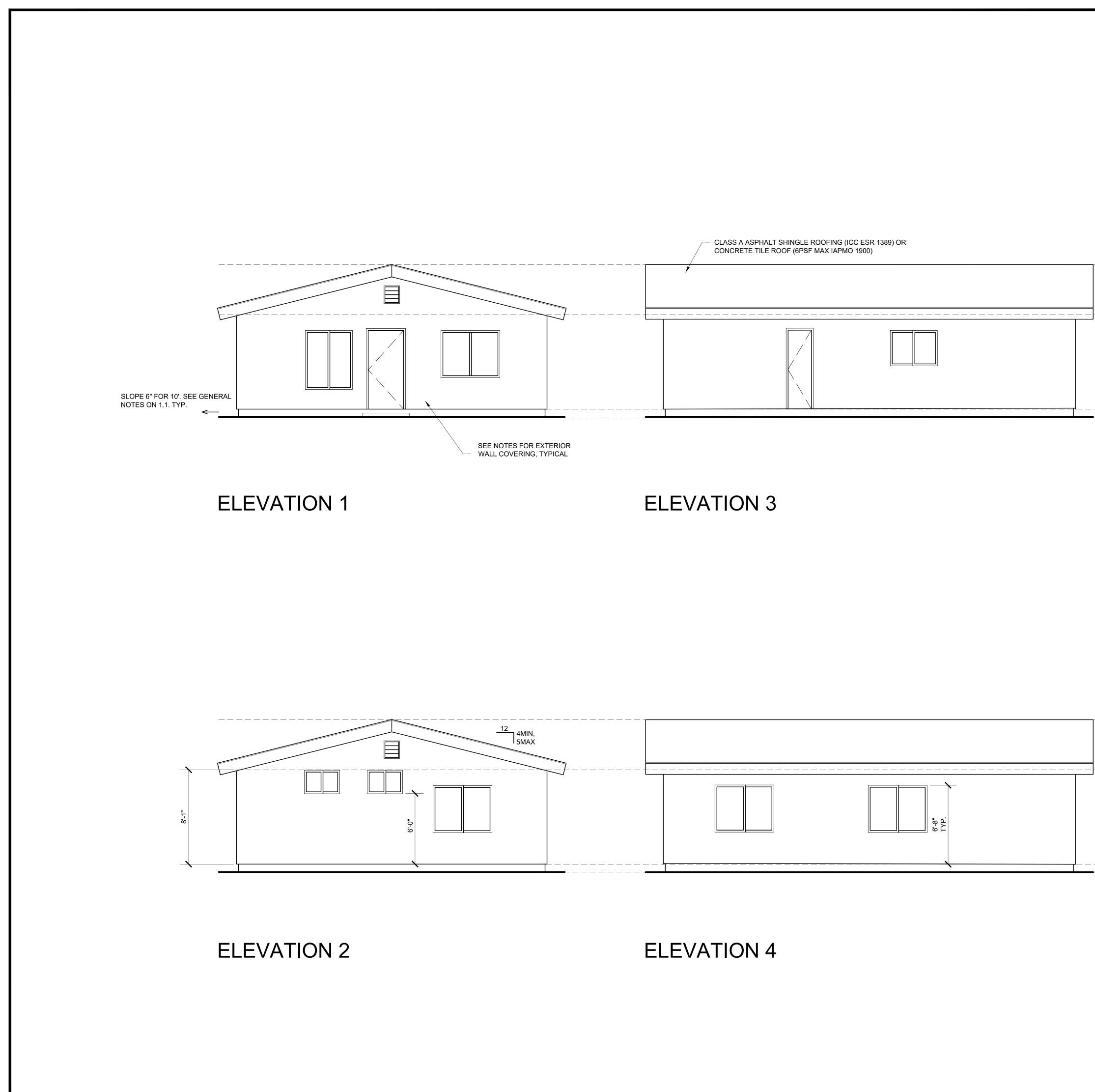
	POST (4x6 U.N.O.)
₩	2–2x STUDS

SOILS INVESTIGATION REPORT IS OPTIONAL. IF THE SOILS INVESTIGATION REPORT IS USED, THE RECOMMENDATIONS OF THE SOILS INVESTIGATION REPORT SHALL BE FOLLOWED AND ARE PART OF THIS PLAN.

SHEAR WALL (SHT'G PER SCHEDULE)



Building Permit Set - Not for Construction Before Issuance of Ventura County Building Permit and Stamped Approved and Signed by Ventura County Building and Safety



EXTERIOR WALL COVERING

NO HIGH FIRE SEVERITY ZONE

OPTION 1:

T <u>OP_OF</u> RIDGE	7/8" CEMENT PLASTER (MEASURED FROM THE FACE OF THE STUDS). PLASTER MIX 1:4 FOR SCRATCH COAT AND 1:5 FOR BROWN COAT, BY VOLUME, CEMENT TO SAND.
DOUBLE OP PLATE	OPTION 2: SIDING APPLIED OVER STUDS.
	HIGH FIRE SEVERITY ZONE OPTION 1:
	7/8" CEMENT PLASTER (MEASURED FROM THE FACE OF THE STUDS). PLASTER MIX 1:4 FOR SCRATCH COAT AND 1:5 FOR BROWN COAT, BY VOLUME, CEMENT TO SAND.

TOP OF GRADE OPTION 2:

Т

HARDIE SIDING (ICC ESR-1844)

OPTION 3:

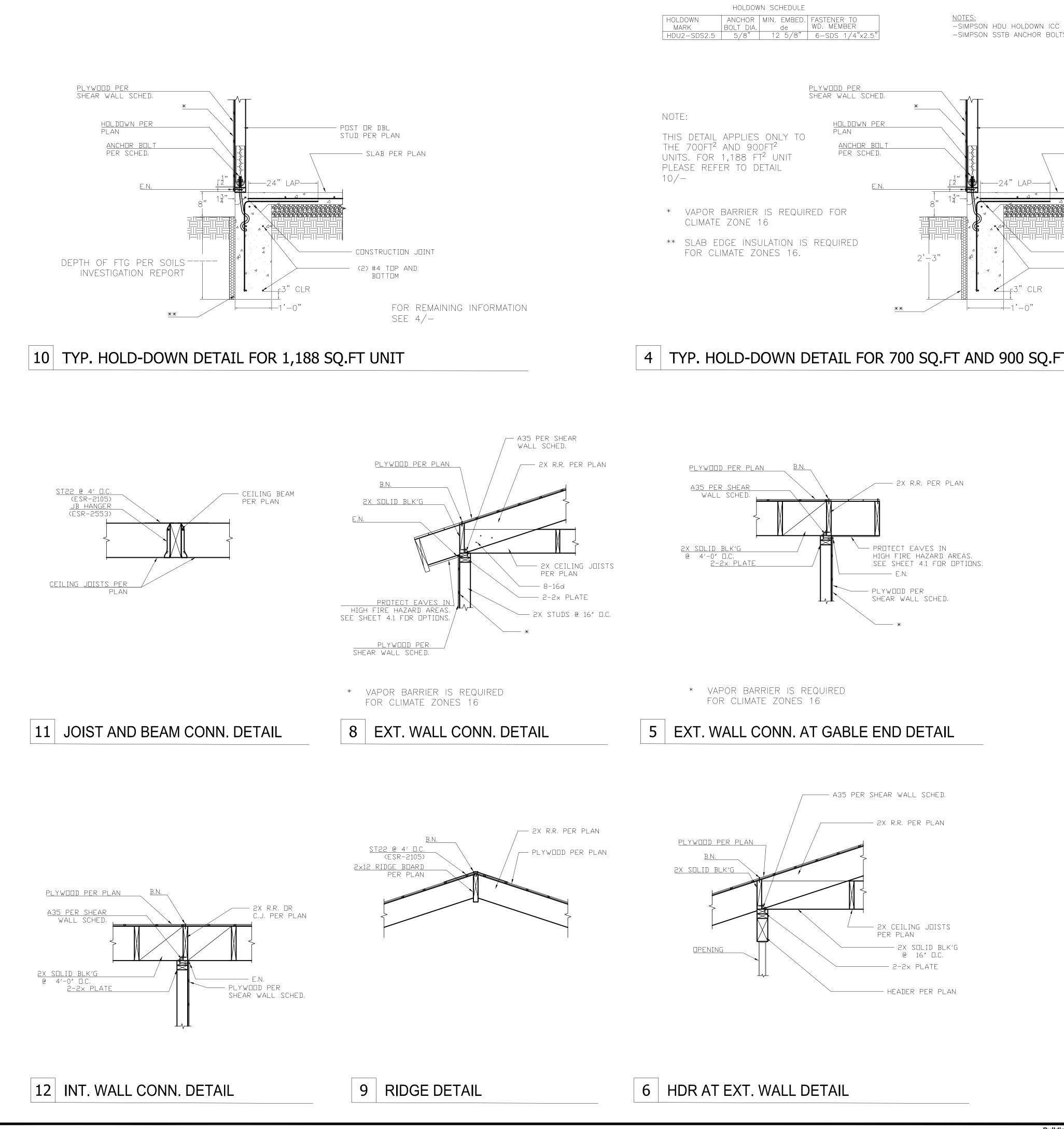
SIDING OVER ONE LAYER OF 5/8" TYPE X GYPSUM SHEATHING APPLIED OVER STUDS.

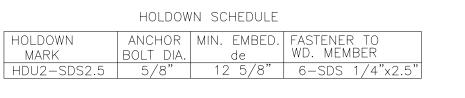
_TOP_OF RIDGE

DOUBLE TOP PLATE

FINISH __FLOOR TOP OF GRADE

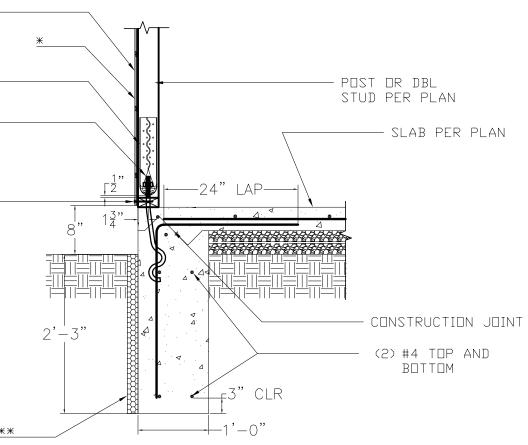
COUNTY & VENTURA RESOURCE MANAGEMENT AGENCY RUBEN BARRERA Building and Safety Director
STANDARD PLAN FOR ACCESSORY DWELLING UNIT FARMWORKER DWELLING
COUNTY APPROVAL
SHEET TITLE 900 SF DVEELLING DATE: 04/20/2023 SCALE: 1/4" = 1'-0" DRAWN BY: COUNTY OF VENTURA APPLICABLE CODE: 2022 VCBC & CRC SHEET NO. 4.1



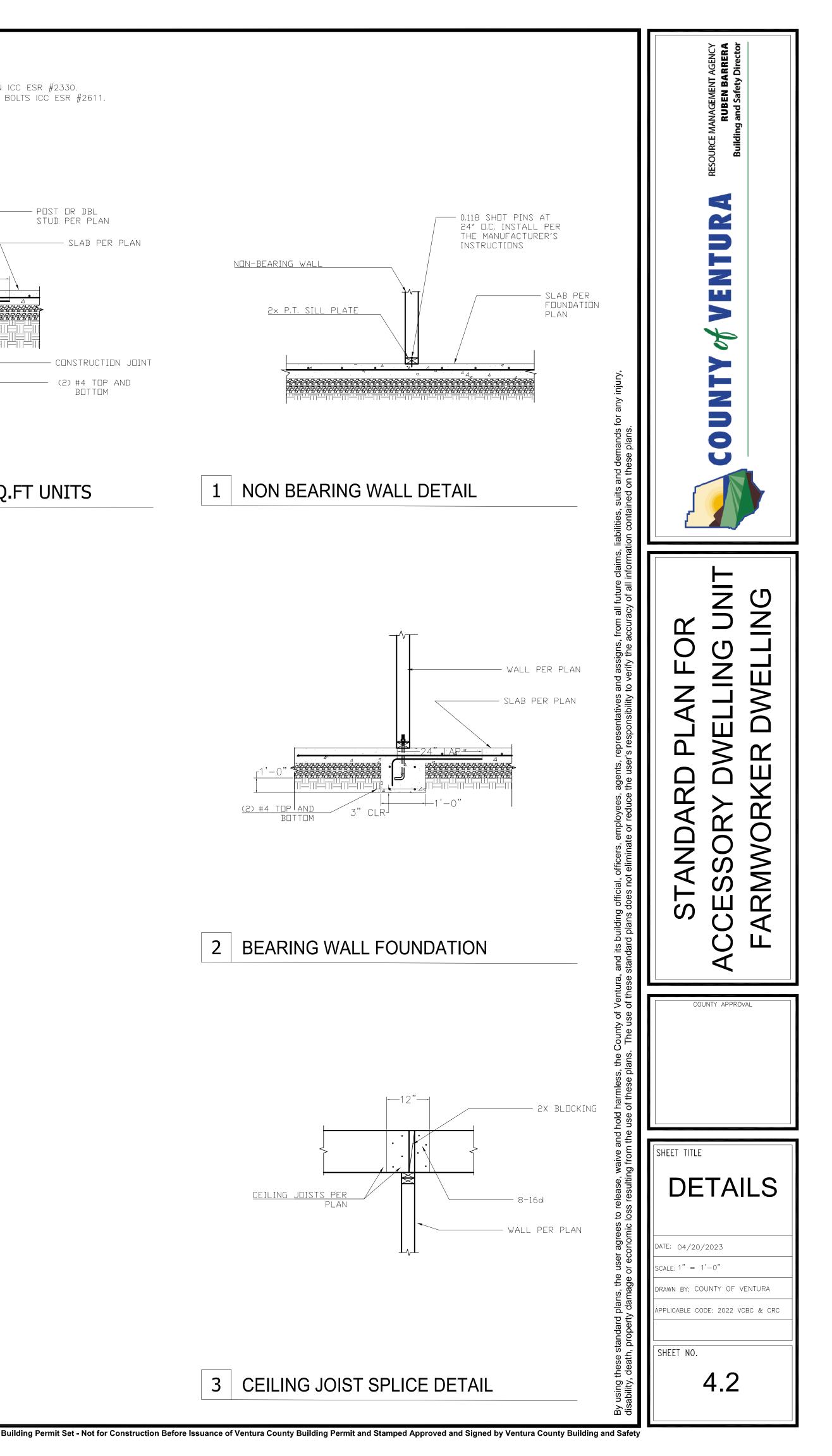


NOTES: -SIMPSON HDU HOLDOWN ICC ESR #2330. -SIMPSON SSTB ANCHOR BOLTS ICC ESR #2611.

NOTE:	HOLDOWN PER
THIS DETAIL APPLIES ONLY TO THE 700FT ² AND 900FT ² UNITS. FOR 1,188 FT ² UNIT PLEASE REFER TO DETAIL 10/-	PLAN <u>Anchor Bolt</u> Per Sched.
	E.N.



4 TYP. HOLD-DOWN DETAIL FOR 700 SQ.FT AND 900 SQ.FT UNITS



California 2022 CALIFORNIA GREEN BUILDING STANDARDS CODE RESIDENTIAL MANDATORY MEASURES, SHEET 1 (January 2023)

	RESIDENTIAL			
		Y N/A	RESPON. PARTY	4.106.4.2 New multifamily dwellings, hotels
	GREEN BUILDING SECTION 301 GENERAL			When parking is provided, parking spaces for requirements of Sections 4.106.4.2.1 and 4.10
3	01.1 SCOPE. Buildings shall be designed to include the green building measures specified as mandatory in the application checklists contained in this code. Voluntary green building measures are also included in the			whole number. A parking space served by elec space shall count as at least one standard aut applicable minimum parking space requiremer
	application checklists and may be included in the design and construction of structures covered by this code, but are not required unless adopted by a city, county, or city and county as specified in Section 101.7.			for further details. 4.106.4.2.1Multifamily development projects
	301.1.1 Additions and alterations. [HCD] The mandatory provisions of Chapter 4 shall be applied to additions or alterations of existing residential buildings where the addition or alteration increases the building's conditioned area, volume, or size. The requirements shall apply only to and/or within the specific area of the addition or alteration.			than 20 sleeping units or guest rooms. The number of dwelling units, sleeping units of this section.
	The mandatory provision of Section 4.106.4.2 may apply to additions or alterations of existing parking facilities or the addition of new parking facilities serving existing multifamily buildings. See Section 4.106.4.3 for application.			1.EV Capable. Ten (10) percent of the t of parking facilities, shall be electric veh EVSE. Electrical load calculations shall system, including any on-site distribution EVs at all required EV spaces at a minir
	Note: Repairs including, but not limited to, resurfacing, restriping and repairing or maintaining existing lighting fixtures are not considered alterations for the purpose of this section.			The service panel or subpanel circuit dir for future EV charging purposes as "EV
	Note: On and after January 1, 2014, residential buildings undergoing permitted alterations, additions, or improvements shall replace noncompliant plumbing fixtures with water-conserving plumbing fixtures.			Exceptions:
	Plumbing fixture replacement is required prior to issuance of a certificate of final completion, certificate of occupancy or final permit approval by the local building department. See Civil Code Section 1101.1, et seq., for the definition of a noncompliant plumbing fixture, types of residential buildings affected and other important enactment dates.			1.When EV chargers (Level 2 EVSE) of EV capable spaces.
3	601.2 LOW-RISE AND HIGH-RISE RESIDENTIAL BUILDINGS. [HCD] The provisions of individual sections of CALGreen may apply to either low-rise residential buildings high-rise residential buildings, or both. Individual sections will be designated by banners to indicate where the section applies specifically to low-rise only (LR) or high-rise only (HR). When the section applies to both low-rise and			2.When EV chargers (Level 2 EVSE) spaces, the number of EV capabl EV chargers installed. Notes:
	high-rise buildings, no banner will be used.			a.Construction documents are intend future EV charging.
	SECTION 302 MIXED OCCUPANCY BUILDINGS			b.There is no requirement for EV spa EV chargers are installed for use.
3	602.1 MIXED OCCUPANCY BUILDINGS. In mixed occupancy buildings, each portion of a building shall comply with the specific green building measures applicable to each specific occupancy. Exceptions:			2.EV Ready . Twenty-five (25) percent on Level 2 EV charging receptacles. For m
	 1. [HCD] Accessory structures and accessory occupancies serving residential buildings shall comply with Chapter 4 and Appendix A4, as applicable. 2. [HCD] For purposes of CALGreen, live/work units, complying with Section 419 of the California 			dwelling unit when more than one parkin Exception: Areas of parking facilities ser
	<i>Building Code</i> , shall not be considered mixed occupancies. Live/Work units shall comply with Chapter 4 and Appendix A4, as applicable.			4.106.4.2.2 Multifamily development project sleeping units or guest rooms.
	DIVISION 4.1 PLANNING AND DESIGN			The number of dwelling units, sleeping units of this section.
H B	CD Department of Housing and Community Development SC California Building Standards Commission			1.EV Capable . Ten (10) percent of the t of parking facilities, shall be electric veh
O Lf				EVSE. Electrical load calculations shall system, including any on-site distribution EVs at all required EV spaces at a minir
Н	R High Rise A Additions and Alterations			The service panel or subpanel circuit dir for future EV charging purposes as "EV
	CHAPTER 4 RESIDENTIAL MANDATORY MEASURES			Exception: When EV chargers (Leve parking spaces required by Section 4 reduced by a number equal to the nu
, c	ECTION 4.102 DEFINITIONS			Notes: a.Construction documents shall show
4.	A control of the second s			b.There is no requirement for EV spa
	RENCH DRAIN. A trench, hole or other depressed area loosely filled with rock, gravel, fragments of brick or similar ervious material used to collect or channel drainage or runoff water.			EV chargers are installed for use. 2.EV Ready. Twenty-five (25) percent o
W	VATTLES. Wattles are used to reduce sediment in runoff. Wattles are often constructed of natural plant materials uch as hay, straw or similar material shaped in the form of tubes and placed on a downflow slope. Wattles are also			Level 2 EV charging receptacles. For m dwelling unit when more than one parkir
us	sed for perimeter and inlet controls.			Exception: Areas of parking facilities 3.EV Chargers. Five (5) percent of the
	.106.1 GENERAL. Preservation and use of available natural resources shall be accomplished through evaluation and careful planning to minimize negative effects on the site and adjacent areas. Preservation of slopes, management of storm water drainage and erosion controls shall comply with this section.			Where common use parking is provided area and shall be available for use by al When low power Level 2 EV charging re
4.	.106.2 STORM WATER DRAINAGE AND RETENTION DURING CONSTRUCTION. Projects which disturb less than one acre of soil and are not part of a larger common plan of development which in total disturbs one acre or more, shall manage storm water drainage during construction. In order to manage storm water drainage during construction, one or more of the following measures shall be implemented to prevent flooding of adjacent property, prevent erosion and retain soil runoff on the site.			an automatic load management system capacity to each space served by the Al shall have sufficient capacity to deliver a served by the ALMS. The branch circuit have a capacity of not less than 30 amp capacity to the required EV capable spa
	 Retention basins of sufficient size shall be utilized to retain storm water on the site. Where storm water is conveyed to a public drainage system, collection point, gutter or similar disposal method, water shall be filtered by use of a barrier system, wattle or other method approved by the enforcing agency. 			capacity to the required EV capable spa 4.106.4.2.2.1 Electric vehicle charging st Electric vehicle charging stations required b
	 By the enforcing agency. Compliance with a lawfully enacted storm water management ordinance. Note: Refer to the State Water Resources Control Board for projects which disturb one acre or more of soil, or are part of a larger common plan of development which in total disturbs one acre or more of soil. 			Exception: Electric vehicle charging statio shall not be required to comply with this s requirements.
	(Website: https://www.waterboards.ca.gov/water_issues/programs/stormwater/construction.html)			4.106.4.2.2.1.1 Location. EVCS shall comply with at least one of the
4.	.106.3 GRADING AND PAVING. Construction plans shall indicate how the site grading or drainage system will manage all surface water flows to keep water from entering buildings. Examples of methods to manage surface			1.The charging space shall be located the California Building Code, Chapter
	water include, but are not limited to, the following: 1. Swales			2.The charging space shall be located Chapter 2, to the building.
	 Water collection and disposal systems French drains Water retention gardens Other water measures which keep surface water away from buildings and aid in groundwater recharge. 			Exception: Electric vehicle charging sta Building Code, Chapter 11B, are not re 4.106.4.2.2.1.2, Item 3.
	recnarge. Exception: Additions and alterations not altering the drainage path.			4.106.4.2.2.1.2 Electric vehicle charging The charging spaces shall be designed to
4.	.106.4 Electric vehicle (EV) charging for new construction. New construction shall comply with Sections 4.106.4.1 or 4.106.4.2 to facilitate future installation and use of EV chargers. Electric vehicle supply equipment (EVSE) shall be installed in accordance with the <i>California Electrical Code</i> , Article 625.			1.The minimum length of each EV space
	Exceptions: 1. On a case-by-case basis, where the local enforcing agency has determined EV charging and infrastructure are not feasible based upon one or more of the following conditions:			3.One in every 25 charging spaces, but n aisle. A 5-foot (1524 mm) wide minimum 12 feet (3658 mm).
	 1.1 Where there is no local utility power supply or the local utility is unable to supply adequate power. 1.2 Where there is evidence suitable to the local enforcing agency substantiating that additional 			a.Surface slope for this EV space and the percent slope) in any direction.
	local utility infrastructure design requirements, directly related to the implementation of Section 4.106.4, may adversely impact the construction cost of the project.			4.106.4.2.2.1.3 Accessible EV spaces.
	 Accessory Dwelling Units (ADU) and Junior Accessory Dwelling Units (JADU) without additional parking facilities. 4 106 4 1 Now one- and two family dwellings and townhouses with attached private garages. For each 			In addition to the requirements in Sections of comply with the accessibility provisions for spaces and EVCS in multifamily development 1109A.
	4.106.4.1 New one- and two-family dwellings and townhouses with attached private garages. For each dwelling unit, install a listed raceway to accommodate a dedicated 208/240-volt branch circuit. The raceway shall not be less than trade size 1 (nominal 1-inch inside diameter). The raceway shall originate at the main service or subpanel and shall terminate into a listed cabinet, box or other enclosure in close proximity to the			4.106.4.2.3 EV space requirements. 1.Single EV space required. Install a listed circuit. The raceway shall not be less than
	proposed location of an EV charger. Raceways are required to be continuous at enclosed, inaccessible or concealed areas and spaces. The service panel and/or subpanel shall provide capacity to install a 40-ampere 208/240-volt minimum dedicated branch circuit and space(s) reserved to permit installation of a branch circuit overcurrent protective device.			originate at the main service or subpanel an proximity to the location or the proposed loc raceway termination point, receptacle or ch have a 40-ampere minimum dedicated brar
	Exemption: A raceway is not required if a minimum 40-ampere 208/240-volt dedicated EV branch circuit is installed in close proximity to the proposed location of an EV charger at the time of original construction in accordance with the <i>California Electrical Code</i> .			installed, or space(s) reserved to permit ins Exception: A raceway is not required if a r installed in close proximity to the location
	4.106.4.1.1 Identification. The service panel or subpanel circuit directory shall identify the overcurrent protective device space(s) reserved for future EV charging as "EV CAPABLE". The raceway termination location shall be permanently and visibly marked as "EV CAPABLE".			construction in accordance with the Califo 2.Multiple EV spaces required. Construction location of installed or future EV spaces, re
1				information on amperage of installed or futu electrical load calculations. Plan design sha

	Y N/A RESPON. PARTY		n 40-ampere 208/240-volt dedicated EV branch circuit is roposed location of the EV space at the time of original ctrical Code.	Y N/A RESPON. PARTY
vellings, hotels and motels and new residential parking facilities. king spaces for new multifamily dwellings, hotels and motels shall meet the 6.4.2.1 and 4.106.4.2.2. Calculations for spaces shall be rounded up to the nearest		4.106.4.2.4 Identification.		
e served by electric vehicle supply equipment or designed as a future EV charging ne standard automobile parking space only for the purpose of complying with any		future EV charging purposes as "EV CAPABLE" in accor	ntify the overcurrent protective device space(s) reserved for rdance with the California Electrical Code.	
pace requirements established by a local jurisdiction. See Vehicle Code Section 22511.2		4.106.4.2.5 Electric Vehicle Ready Space Signage. Electric vehicle ready spaces shall be identified by signa Traffic Operations Policy Directive 13-01 (Zero Emission	ige or pavement markings, in compliance with Caltrans Nehicle Signs and Pavement Markings) or its	
opment projects with less than 20 dwelling units; and hotels and motels with less est rooms. sleeping units or guest rooms shall be based on all buildings on a project site subject to		successor(s). 4.106.4.3 Electric vehicle charging for additions and alter		
) percent of the total number of parking spaces on a building site, provided for all types		multifamily buildings. When new parking facilities are added, or electrical syste	ems or lighting of existing parking facilities are added or	
Il be electric vehicle charging spaces (EV spaces) capable of supporting future Level 2 alculations shall demonstrate that the electrical panel service capacity and electrical n-site distribution transformer(s), have sufficient capacity to simultaneously charge all paces at a minimum of 40 amperes.		altered and the work requires a building permit, ten (10) altered shall be electric vehicle charging spaces (EV spa Notes:	aces) capable of supporting future Level 2 EVSE.	
bpanel circuit directory shall identify the overcurrent protective device space(s) reserved purposes as "EV CAPABLE" in accordance with the California Electrical Code.		EV charging.	e the project's capability and capacity for facilitating future	
(Level 2 EVSE) are installed in a number equal to or greater than the required number		2. There is no requirement for EV spaces to be construct DIVISION 4.2 ENERGY EFFICIE 4.201 GENERAL	cted or available until EV chargers are installed for use.	
s (Level 2 EVSE) are installed in a number less than the required number of EV capable		 4.201 GENERAL 4.201.1 SCOPE. For the purposes of mandatory energy ef Commission will continue to adopt mandatory standard 		
per of EV capable spaces required may be reduced by a number equal to the number of alled.		DIVISION 4.3 WATER EFFICIEN	ICY AND CONSERVATION	
ments are intended to demonstrate the project's capability and capacity for facilitating		4.303 INDOOR WATER USE 4.303.1 WATER CONSERVING PLUMBING FIXTURES AI	ND FITTINGS. Plumbing fixtures (water closets and comply with the sections 4.303.1.1, 4.303.1.2, 4.303.1.3,	
ement for EV spaces to be constructed or available until receptacles for EV charging or		and 4.303.4.4.		
alled for use. '		plumbing fixtures. Plumbing fixture replacement completion, certificate of occupancy, or final pe	ential real property shall be replaced with water-conserving nt is required prior to issuance of a certificate of final ermit approval by the local building department. See Civil	
eptacles. For multifamily parking facilities, no more than one receptacle is required per than one parking space is provided for use by a single dwelling unit.		buildings affected and other important enactme		
king facilities served by parking lifts. opment projects with 20 or more dwelling units, hotels and motels with 20 or more		4.303.1.1 Water Closets. The effective flush volume flush. Tank-type water closets shall be certified to the Specification for Tank-type Toilets.	e of all water closets shall not exceed 1.28 gallons per e performance criteria of the U.S. EPA WaterSense	
sleeping units or guest rooms shall be based on all buildings on a project site subject to			toilets is defined as the composite, average flush volume	
) percent of the total number of parking spaces on a building site, provided for all types Il be electric vehicle charging spaces (EV spaces) capable of supporting future Level 2		4.303.1.2 Urinals. The effective flush volume of wal The effective flush volume of all other urinals shall no	ll mounted urinals shall not exceed 0.125 gallons per flush. ot exceed 0.5 gallons per flush.	
alculations shall demonstrate that the electrical panel service capacity and electrical n-site distribution transformer(s), have sufficient capacity to simultaneously charge all paces at a minimum of 40 amperes.		4.303.1.3 Showerheads. 4.303.1.3.1 Single Showerhead. Showerhea	ads shall have a maximum flow rate of not more than 1.8	
bpanel circuit directory shall identify the overcurrent protective device space(s) reserved purposes as "EV CAPABLE" in accordance with the California Electrical Code.		WaterSense Specification for Showerheads.	all be certified to the performance criteria of the U.S. EPA	
chargers (Level 2 EVSE) are installed in a number greater than five (5) percent of ired by Section 4.106.4.2.2, Item 3, the number of EV capable spaces required may be requal to the number of EV chargers installed over the five (5) percent required.		showerhead, the combined flow rate of all the s	ne shower . When a shower is served by more than one showerheads and/or other shower outlets controlled by minute at 80 psi, or the shower shall be designed to only time.	
ments shall show locations of future EV spaces.		Note: A hand-held shower shall be cons 4.303.1.4 Faucets.	sidered a showerhead.	
ement for EV spaces to be constructed or available until receptacles for EV charging or alled for use.		4.303.1.4.1 Residential Lavatory Faucets. 1	The maximum flow rate of residential lavatory faucets shall he minimum flow rate of residential lavatory faucets shall	
e (25) percent of the total number of parking spaces shall be equipped with low power eptacles. For multifamily parking facilities, no more than one receptacle is required per		not be less than 0.8 gallons per minute at 20 p	si.	
e than one parking space is provided for use by a single dwelling unit.			nd Public Use Areas. The maximum flow rate of lavatory eas (outside of dwellings or sleeping units) in residential ute at 60 psi.	
) percent of the total number of parking spaces shall be equipped with Level 2 EVSE. rking is provided, at least one EV charger shall be located in the common use parking		4.303.1.4.3 Metering Faucets. Metering fauc more than 0.2 gallons per cycle.	cets when installed in residential buildings shall not deliver	
ble for use by all residents or guests.		per minute at 60 psi. Kitchen faucets may tem	flow rate of kitchen faucets shall not exceed 1.8 gallons porarily increase the flow above the maximum rate, but not	
agement system (ALMS) may be used to reduce the maximum required electrical served by the ALMS. The electrical system and any on-site distribution transformers pacity to deliver at least 3.3 kW simultaneously to each EV charging station (EVCS)		minute at 60 psi.	d must default to a maximum flow rate of 1.8 gallons per le, aerators or other means may be used to achieve	
ne branch circuit shall have a minimum capacity of 40 amperes, and installed EVSÉ shall ess than 30 amperes. ALMS shall not be used to reduce the minimum required electrical EV capable spaces.		reduction. 4.303.1.4.5 Pre-rinse spray valves.	le, aerators of other means may be used to achieve	
icle charging stations (EVCS). ations required by Section 4.106.4.2.2, Item 3, shall comply with Section 4.106.4.2.2.1.		When installed, shall meet the requirements in	the <i>California Code of Regulations</i> , Title 20 (Appliance) Table H-2, Section 1605.3 (h)(4)(A), and Section 1607 utomatic shutoff.	
e charging stations serving public accommodations, public housing, motels and hotels omply with this section. See California Building Code, Chapter 11B, for applicable			and code section have been reprinted from the <i>California</i> ency Regulations),Section 1605.1 (h)(4) and Section	
least one of the following options:		TABLE H-2		
shall be located adjacent to an accessible parking space meeting the requirements of Code, Chapter 11A, to allow use of the EV charger from the accessible parking space.		STANDARDS FOR COMMERCIA		
shall be located on an accessible route, as defined in the California Building Code, ing.		VALUES MANUFACTURED ON (
nicle charging stations designed and constructed in compliance with the California er 11B, are not required to comply with Section 4.106.4.2.2.1.1 and Section 3.		[spray force in ounce force (ozf)]	MAXIMUM FLOW RATE (gpm)	
hicle charging stations (EVCS) dimensions. Il be designed to comply with the following:		Product Class 1 (\leq 5.0 ozf) Product Class 2 (> 5.0 ozf and \leq 8.0 ozf)	1.00	
each EV space shall be 18 feet (5486 mm).		Product Class 3 (> 8.0 ozf)	1.28	
each EV space shall be 9 feet (2743 mm). ng spaces, but not less than one, shall also have an 8-foot (2438 mm) wide minimum		1, 2006, shall have a minimum spray force of n	prerinse spray values manufactured on or after January not less than 4.0 ounces-force (ozf)[113 grams-force(gf)]	
wide minimum aisle shall be permitted provided the minimum width of the EV space is			ng units in mixed-used residential/commercial e of individual rental dwelling units in accordance with the	
V space and the aisle shall not exceed 1 unit vertical in 48 units horizontal (2.083 ction.		California Plumbing Code. 4.303.3 Standards for plumbing fixtures and fittings. Plu	umbing fixtures and fittings shall be installed in	
EV spaces. Ents in Sections 4.106.4.2.2.1.1 and 4.106.4.2.2.1.2, all EVSE, when installed, shall ty provisions for EV chargers in the California Building Code, Chapter 11B. EV ready		accordance with the <i>California Plumbing Code</i> , and shall me 1701.1 of the <i>California Plumbing Code</i> .	eet the applicable standards referenced in Table	
amily developments shall comply with California Building Code, Chapter 11A, Section		NOTE: THIS TABLE COMPILES THE DATA IN SECTION 4 CONVENIENCE FOR THE USER.	.303.1, AND IS INCLUDED AS A	
uirements. I. Install a listed raceway capable of accommodating a 208/240-volt dedicated branch		TABLE - MAXIMUM FIXTURE WATER		
not be less than trade size 1 (nominal 1-inch inside diameter). The raceway shall be or subpanel and shall terminate into a listed cabinet, box or enclosure in close the proposed location of the EV space. Construction documents shall identify the reconstructed or observed location of a subpanel shall.		FIXTURE TYPE SHOWER HEADS (RESIDENTIAL)	FLOW RATE 1.8 GMP @ 80 PSI	
receptacle or charger location, as applicable. The service panel and/ or subpanel shall n dedicated branch circuit, including branch circuit overcurrent protective device ved to permit installation of a branch circuit overcurrent protective device.		LAVATORY FAUCETS (RESIDENTIAL)	MAX. 1.2 GPM @ 60 PSI MIN. 0.8 GPM @ 20	
not required if a minimum 40-ampere 208/240-volt dedicated EV branch circuit is y to the location or the proposed location of the EV space, at the time of original		LAVATORY FAUCETS IN COMMON & PUBLIC	PSI 0.5 GPM @ 60 PSI	
e with the California Electrical Code. red. Construction documents shall indicate the raceway termination point and the		USE AREAS KITCHEN FAUCETS	1.8 GPM @ 60 PSI	
e EV spaces, receptacles or EV chargers. Construction documents shall also provide f installed or future receptacles or EVSE, raceway method(s), wiring schematics and Plan design shall be based upon a 40-ampere minimum branch circuit. Required		METERING FAUCETS WATER CLOSET	0.2 GAL/CYCLE 1.28 GAL/FLUSH	
ponents that are planned to be installed underground, enclosed, inaccessible or in es shall be installed at the time of original construction.		URINALS	0.125 GAL/FLUSH	
DE. DUE TO THE VARIABLES BETWEEN BUILDING DEPARTMENT JURISDICTIONS, THIS CHECKLIS	ST IS TO BE USEL	O ON AN INDIVIDUAL PROJECT BASIS AND MAY BE MODIFIED BY TI	HE END USER TO MEET THOSE INDIVIDUAL NEEDS. THE END US Building Permit Set - Not for Constru	

RESPON. PARTY	Y Yes	liabilities, suits and demands for any injury, ition contained on these plans.	COUNTY & VENTURA RESOURCE MANAGEMENT AGENCY RUBEN BARRERA Building and Safety Director
	 taken. Identify construction methods employed to reduce the amount of construction and demolition waste generated. Specify that the amount of construction and demolition waste materials diverted shall be calculated by weight or volume, but not by both. 4.408.3 WASTE MANAGEMENT COMPANY. Utilize a waste management company, approved by the enforcing agency, which can provide verifiable documentation that the percentage of construction and demolition waste material diverted from the landfill complies with Section 4.408.1. Note: The owner or contractor may make the determination if the construction and demolition waste materials will be diverted by a waste management company. 4.408.4 WASTE STREAM REDUCTION ALTERNATIVE [LR]. Projects that generate a total combined weight of construction and demolition waste disposed of in landfills, which do not exceed 3.4 lbs/sq.ft. of the building area shall meet the minimum 65% construction waste reduction requirement in Section 4.408.1 4.408.4.1 WASTE STREAM REDUCTION ALTERNATIVE. Projects that generate a total combined weight of construction and demolition waste disposed of in landfills, which do not exceed 2.2 pounds per square foot of the building area, shall meet the minimum 65% construction waste reduction requirement in Section 4.408.1 4.408.5 DOCUMENTATION. Documentation shall be provided to the enforcing agency which demonstrates compliance with Section 4.408.2, items 1 through 5, Section 4.408.3 or Section 4.408.4. Notes: 1. Sample forms found in "A Guide to the California Green Building Standards Code (Residentia)" localed at www.hcd.ca.gov/CALGreen.html may be used to assist in documenting compliance with this section. 2. Mixed construction and demolition deris (C & D) processors can be located at the California Department of Resources Recycling and Recovery (CalRecycle). 4.409.10 HUTERNATIVE CAND OPERATION 4.409.10 HUTERNATIVE CAND OP	Ventura, and its building official, officers, employees, agents, representatives and assigns, from all future claims, liabi of these standard plans does not eliminate or reduce the user's responsibility to verify the accuracy of all information of	STANDARD PLAN FOR ACCESSORY DWELLING UNIT FARMWORKER DWELLING
	 and what methods an occupant may use to maintain the relative humidity level in that range. 6. Information about water-conserving landscape and irrigation design and controllers which conserve water. 7. Instructions for maintaining gutters and downspouts and the importance of diverting water at least 5 feet away from the foundation. 8. Information on required routine maintenance measures, including, but not limited to, caulking, painting, grading around the building, etc. 9. Information about state solar energy and incentive programs available. 10. A copy of all special inspections verifications required by the enforcing agency or this code. 11. Information from the Department of Forestry and Fire Protection on maintenance of defensible space around residential structures. 12. Information and/or drawings identifying the location of grab bar reinforcements. 4.410.2 RECYCLING BY OCCUPANTS. Where 5 or more multifamily dwelling units are constructed on a building site, provide readily accessible area(s) that serves all buildings on the site and are identified for the depositing, storage and collection of non-hazardous materials for recycling, including (at a minimum) paper, 	hold harmless, the County of use of these plans. The use	COUNTY APPROVAL
	 corrugated cardboard, glass, plastics, organic waster, and metals, or meet a lawfully enacted local recycling ordinance, if more restrictive. Exception: Rural jurisdictions that meet and apply for the exemption in Public Resources Code Section 42649.82 (a)(2)(A) et seq. are note required to comply with the organic waste portion of this section. DIVISION 4.5 ENVIRONMENTAL QUALITY SECTION 4.501 GENERAL 4.501.1 Scope The provisions of this chapter shall outline means of reducing the quality of air contaminants that are odorous, irritating and/or harmful to the comfort and well being of a building's installers, occupants and neighbors. SECTION 4.502 DEFINITIONS 5.102.1 DEFINITIONS The following terms are defined in Chapter 2 (and are included here for reference) AGRIFIBER PRODUCTS. Agrifiber products include wheatboard, strawboard, panel substrates and door cores, not including furniture, fixtures and equipment (FF&E) not considered base building elements. COMPOSITE WOOD PRODUCTS. Composite wood products include hardwood plywood, particleboard and 	olans, the user agrees to release, waive and damage or economic loss resulting from the	SHEET TITLE GREEN BUILDING BUILDING DATE: 04/20/2023 SCALE: N/A DRAWN BY: COUNTY OF VENTURA APPLICABLE CODE: 2022 VCBC & CRC
	 medium density fiberboard. "Composite wood products" does not include hardboard, structural plywood, structural panels, structural composite lumber, oriented strand board, glued laminated timber, prefabricated wood I-joists or finger-jointed lumber, all as specified in California Code of regulations (CCR), title 17, Section 93120.1. DIRECT-VENT APPLIANCE. A fuel-burning appliance with a sealed combustion system that draws all air for combustion from the outside atmosphere and discharges all flue gases to the outside atmosphere. 	using these standard _l ability, death, property	sheet no.

IMES ALL RESPONSIBILITY ASSOCIATED WITH THE USE OF THIS DOCUMENT, INCLUDING VERIFICATION WITH THE FULL CODE.

efore Issuance of Ventura County Building Permit and Stamped Approved and Signed by Ventura County Building and Safety

By dis

ATA California 2022 CALIFORNIA GREEN BUIL **RESIDENTIAL MANDATORY MEASURES,**

Y N/A RESPON PARTY MAXIMUM INCREMENTAL REACTIVITY (MIR). The maximum change in weight of ozone formed by adding a compound to the "Base Reactive Organic Gas (ROG) Mixture" per weight of compound added, expressed to hundredths of a gram (g O^3/g ROC). Note: MIR values for individual compounds and hydrocarbon solvents are specified in CCR, Title 17, Sections 94700 and 94701. **MOISTURE CONTENT.** The weight of the water in wood expressed in percentage of the weight of the oven-dry wood. **PRODUCT-WEIGHTED MIR (PWMIR).** The sum of all weighted-MIR for all ingredients in a product subject to this article. The PWMIR is the total product reactivity expressed to hundredths of a gram of ozone formed per gram of product (excluding container and packaging). Note: PWMIR is calculated according to equations found in CCR, Title 17, Section 94521 (a). REACTIVE ORGANIC COMPOUND (ROC). Any compound that has the potential, once emitted, to contribute to ozone formation in the troposphere. **VOC.** A volatile organic compound (VOC) broadly defined as a chemical compound based on carbon chains or rings with vapor pressures greater than 0.1 millimeters of mercury at room temperature. These compounds typically contain hydrogen and may contain oxygen, nitrogen and other elements. See CCR Title 17, Section 94508(a). **4.503 FIREPLACES 4.503.1 GENERAL**. Any installed gas fireplace shall be a direct-vent sealed-combustion type. Any installed woodstove or pellet stove shall comply with U.S. EPA New Source Performance Standards (NSPS) emission limits as applicable, and shall have a permanent label indicating they are certified to meet the emission limits. Woodstoves, pellet stoves and fireplaces shall also comply with applicable local ordinances. 4.504 POLLUTANT CONTROL 4.504.1 COVERING OF DUCT OPENINGS & PROTECTION OF MECHANICAL EQUIPMENT DURING CONSTRUCTION. At the time of rough installation, during storage on the construction site and until final startup of the heating, cooling and ventilating equipment, all duct and other related air distribution component openings shall be covered with tape, plastic, sheet metal or other methods acceptable to the enforcing agency to reduce the amount of water, dust or debris which may enter the system. **4.504.2 FINISH MATERIAL POLLUTANT CONTROL.** Finish materials shall comply with this section. 4.504.2.1 Adhesives, Sealants and Caulks. Adhesives, sealant and caulks used on the project shall meet the requirements of the following standards unless more stringent local or regional air pollution or air quality management district rules apply: 1. Adhesives, adhesive bonding primers, adhesive primers, sealants, sealant primers and caulks shall comply with local or regional air pollution control or air quality management district rules where applicable or SCAQMD Rule 1168 VOC limits, as shown in Table 4.504.1 or 4.504.2, as applicable. Such products also shall comply with the Rule 1168 prohibition on the use of certain toxic compounds (chloroform, ethylene dichloride, methylene chloride, perchloroethylene and tricloroethylene), except for aerosol products, as specified in Subsection 2 below. 2. Aerosol adhesives, and smaller unit sizes of adhesives, and sealant or caulking compounds (in units of product, less packaging, which do not weigh more than 1 pound and do not consist of more than 16 fluid ounces) shall comply with statewide VOC standards and other requirements, including prohibitions on use of certain toxic compounds, of California Code of Regulations, Title 17, commencing with section 94507. **4.504.2.2 Paints and Coatings.** Architectural paints and coatings shall comply with VOC limits in Table 1 of the ARB Architectural Suggested Control Measure, as shown in Table 4.504.3, unless more stringent local limits apply. The VOC content limit for coatings that do not meet the definitions for the specialty coatings categories listed in Table 4.504.3 shall be determined by classifying the coating as a Flat, Nonflat or Nonflat-High Gloss coating, based on its gloss, as defined in subsections 4.21, 4.36, and 4.37 of the 2007 California Air Resources Board, Suggested Control Measure, and the corresponding Flat, Nonflat or Nonflat-High Gloss VOC limit in Table 4.504.3 shall apply. 4.504.2.3 Aerosol Paints and Coatings. Aerosol paints and coatings shall meet the Product-weighted MIR Limits for ROC in Section 94522(a)(2) and other requirements, including prohibitions on use of certain toxic compounds and ozone depleting substances, in Sections 94522(e)(1) and (f)(1) of California Code of Regulations, Title 17, commencing with Section 94520; and in areas under the jurisdiction of the Bay Area Air Quality Management District additionally comply with the percent VOC by weight of product limits of Regulation 8, Rule 49. **4.504.2.4 Verification.** Verification of compliance with this section shall be provided at the request of the enforcing agency. Documentation may include, but is not limited to, the following: 1. Manufacturer's product specification. 2. Field verification of on-site product containers. TABLE 4.504.1 - ADHESIVE VOC LIMIT_{1,2} (Less Water and Less Exempt Compounds in Grams per Liter) ARCHITECTURAL APPLICATIONS VOC LIMIT INDOOR CARPET ADHESIVES 50 50 CARPET PAD ADHESIVES OUTDOOR CARPET ADHESIVES 150 100 WOOD FLOORING ADHESIVES RUBBER FLOOR ADHESIVES 60 50 SUBFLOOR ADHESIVES CERAMIC TILE ADHESIVES 65 VCT & ASPHALT TILE ADHESIVES 50 50 DRYWALL & PANEL ADHESIVES 50 COVE BASE ADHESIVES MULTIPURPOSE CONSTRUCTION ADHESIVE 70 STRUCTURAL GLAZING ADHESIVES 100 SINGLE-PLY ROOF MEMBRANE ADHESIVES 250 50 OTHER ADHESIVES NOT LISTED SPECIALTY APPLICATIONS PVC WELDING 510 CPVC WELDING 490 325 ABS WELDING PLASTIC CEMENT WELDING 250 550 ADHESIVE PRIMER FOR PLASTIC CONTACT ADHESIVE 80 250 SPECIAL PURPOSE CONTACT ADHESIVE STRUCTURAL WOOD MEMBER ADHESIVE 140 250 TOP & TRIM ADHESIVE SUBSTRATE SPECIFIC APPLICATIONS 30 METAL TO METAL 50 PLASTIC FOAMS POROUS MATERIAL (EXCEPT WOOD) 50 WOOD 30 FIBERGLASS 80

> 1. IF AN ADHESIVE IS USED TO BOND DISSIMILAR SUBSTRATES TOGETHER. THE ADHESIVE WITH THE HIGHEST VOC CONTENT SHALL BE ALLOWED.

2. FOR ADDITIONAL INFORMATION REGARDING METHODS TO MEASURE THE VOC CONTENT SPECIFIED IN THIS TABLE, SEE SOUTH COAST AIR QUALITY MANAGEMENT DISTRICT RULE 1168.

N/A RESPON PARTY

TABLE 4.504.2 - SEALANT VOC LI	ЛІТ
(Less Water and Less Exempt Compounds in Gr	ams per Liter)
SEALANTS	VOC LIMIT
ARCHITECTURAL	250
MARINE DECK	760
NONMEMBRANE ROOF	300
ROADWAY	250
SINGLE-PLY ROOF MEMBRANE	450
OTHER	420
SEALANT PRIMERS	
ARCHITECTURAL	
NON-POROUS	250
POROUS	775
MODIFIED BITUMINOUS	500
MARINE DECK	760
OTHER	750

COMPOUNDS	ESS WATER & LESS EXEM
COATING CATEGORY	VOC LIMIT
FLAT COATINGS	50
NON-FLAT COATINGS	100
NONFLAT-HIGH GLOSS COATINGS	150
SPECIALTY COATINGS	
ALUMINUM ROOF COATINGS	400
BASEMENT SPECIALTY COATINGS	400
BITUMINOUS ROOF COATINGS	50
BITUMINOUS ROOF PRIMERS	350
BOND BREAKERS	350
CONCRETE CURING COMPOUNDS	350
CONCRETE/MASONRY SEALERS	100
DRIVEWAY SEALERS	50
DRY FOG COATINGS	150
FAUX FINISHING COATINGS	350
FIRE RESISTIVE COATINGS	350
FLOOR COATINGS	100
FORM-RELEASE COMPOUNDS	250
GRAPHIC ARTS COATINGS (SIGN PAINTS)	500
HIGH TEMPERATURE COATINGS	420
INDUSTRIAL MAINTENANCE COATINGS	250
LOW SOLIDS COATINGS	120
MAGNESITE CEMENT COATINGS	450
MASTIC TEXTURE COATINGS	100
METALLIC PIGMENTED COATINGS	500
MULTICOLOR COATINGS	250
PRETREATMENT WASH PRIMERS	420
PRIMERS, SEALERS, & UNDERCOATERS	100
REACTIVE PENETRATING SEALERS	350
RECYCLED COATINGS	250
ROOF COATINGS	50
RUST PREVENTATIVE COATINGS	250
SHELLACS	
CLEAR	730
OPAQUE	550
SPECIALTY PRIMERS, SEALERS &	
UNDERCOATERS	100
STAINS	250
STONE CONSOLIDANTS	450
SWIMMING POOL COATINGS	340
TRAFFIC MARKING COATINGS	100
TUB & TILE REFINISH COATINGS	420
WATERPROOFING MEMBRANES	250
WOOD COATINGS	275
WOOD PRESERVATIVES	350
ZINC-RICH PRIMERS	340
 GRAMS OF VOC PER LITER OF COATING EXEMPT COMPOUNDS THE SPECIFIED LIMITS REMAIN IN EFFEC ARE LISTED IN SUBSEQUENT COLUMNS IN VALUES IN THIS TABLE ARE DERIVED FR THE CALIFORNIA AIR RESOURCES BOARD, 	CT UNLESS REVISED LIMIT THE TABLE. ROM THOSE SPECIFIED BY

DISCLAIMER: THIS DOCUMENT IS PROVIDED AND INTENDED TO BE USED AS A MEANS TO INDICATE AREAS OF COMPLIANCE WITH THE CALIFORNIA GREEN BUILDING STANDARDS (CALGREEN) CODE. DUE TO THE VARIABLES BETWEEN BUILDING DEPARTMENT JURISDIC

	STANDARDS CODE 2 (January 2023)		Y = YES N/A = NOT APPLICABLE RESPON. PARTY = RESPONSIBLE PARTY (ie: ARCHITECT, ENGINEER, OWNER, CONTRACTOR, INSPECTOR ETC.)		E MANAGEMENT AGENCY RUBEN BARRERA
Y N/A RESPO		Y N/A RESPON. PARTY			SOURCE MA Building
	TABLE 4.504.5 - FORMALDEHYDE LIMITS1 MAXIMUM FORMALDEHYDE EMISSIONS IN PARTS PER MILLION PRODUCT CURRENT LIMIT HARDWOOD PLYWOOD VENEER CORE 0.05		CHAPTER 7 INSTALLER & SPECIAL INSPECTOR QUALIFICATIONS 702 QUALIFICATIONS 702.1 INSTALLER TRAINING. HVAC system installers shall be trained and certified in the proper		RES
	HARDWOOD PLYWOOD VENEER CORE0.05HARDWOOD PLYWOOD COMPOSITE CORE0.05PARTICLE BOARD0.09MEDIUM DENSITY FIBERBOARD0.11THIN MEDIUM DENSITY FIBERBOARD20.13		 installation of HVAC systems including ducts and equipment by a nationally or regionally recognized training or certification program. Uncertified persons may perform HVAC installations when under the direct supervision and responsibility of a person trained and certified to install HVAC systems or contractor licensed to install HVAC systems. Examples of acceptable HVAC training and certification programs include but are not limited to the following: State certified apprenticeship programs. Public utility training programs. Training programs sponsored by trade, labor or statewide energy consulting or verification organizations. 		
	1. VALUES IN THIS TABLE ARE DERIVED FROM THOSE SPECIFIED BY THE CALIF. AIR RESOURCES BOARD, AIR TOXICS CONTROL MEASURE FOR COMPOSITE WOOD AS TESTED IN ACCORDANCE WITH ASTM E 1333. FOR ADDITIONAL INFORMATION, SEE CALIF. CODE OF REGULATIONS, TITLE 17, SECTIONS 93120 THROUGH 93120.12.		 4. Programs sponsored by manufacturing organizations. 5. Other programs acceptable to the enforcing agency. 702.2 SPECIAL INSPECTION [HCD]. When required by the enforcing agency, the owner or the responsible entity acting as the owner's agent shall employ one or more special inspectors to provide inspection or other duties necessary to substantiate compliance with this code. Special inspectors shall demonstrate competence to the satisfaction of the enforcing agency for the particular type of inspection or task to be performed. In addition to other certifications or qualifications acceptable to the enforcing agency, the following certifications or education may be		l of ∨
	2. THIN MEDIUM DENSITY FIBERBOARD HAS A MAXIMUM THICKNESS OF 5/16" (8 MM). DIVISION 4.5 ENVIRONMENTAL QUALITY (continued)		 Certification by a national or regional green building program or standard publisher. Certification by a statewide energy consulting or verification organization, such as HERS raters, building performance contractors, and home energy auditors. 	ny injury,	
	4.504.3 CARPET SYSTEMS. All carpet installed in the building interior shall meet the requirements of the California Department of Public Health, "Standard Method for the Testing and Evaluation of Volatile Organic Chemical Emissions from Indoor Sources Using Environmental Chambers," Version 1.2, January 2017 (Emission testing method for California Specification 01350)		 Successful completion of a third party apprentice training program in the appropriate trade. Other programs acceptable to the enforcing agency. Notes: Special inspectors shall be independent entities with no financial interest in the materials or the 	demands for al lese plans.	DO
	See California Department of Public Health's website for certification programs and testing labs. https://www.cdph.ca.gov/Programs/CCDPHP/DEODC/EHLB/IAQ/Pages/VOC.aspx. 4.504.3.1 Carpet cushion. All carpet cushion installed in the building interior shall meet the requirements of the		 project they are inspecting for compliance with this code. 2. HERS raters are special inspectors certified by the California Energy Commission (CEC) to rate homes in California according to the Home Energy Rating System (HERS). [BSC] When required by the enforcing agency, the owner or the responsible entity acting as the owner's agent shall 	s and on th	
	California Department of Public Health, "Standard Method for the Testing and Evaluation of Volatile Organic Chemical Emissions from Indoor Sources Using Environmental Chambers," Version 1.2, January 2017 (Emission testing method for California Specification 01350) See California Department of Public Health's website for certification programs and testing labs.		employ one or more special inspectors to provide inspection or other duties necessary to substantiate compliance with this code. Special inspectors shall demonstrate competence to the satisfaction of the enforcing agency for the particular type of inspection or task to be performed. In addition, the special inspector shall have a certification from a recognized state, national or international association, as determined by the local agency. The area of certification shall be closely related to the primary job function, as determined by the local agency.	liabilities, suits ion contained	
	 https://www.cdph.ca.gov/Programs/CCDPHP/DEODC/EHLB/IAQ/Pages/VOC.aspx. 4.504.3.2 Carpet adhesive. All carpet adhesive shall meet the requirements of Table 4.504.1. 4.504.4 RESILIENT FLOORING SYSTEMS. Where resilient flooring is installed , at least 80% of floor area receiving 		 Note: Special inspectors shall be independent entities with no financial interest in the materials or the project they are inspecting for compliance with this code. 703 VERIFICATIONS 	ure claims, all informat	H
	resilient flooring shall meet the requirements of the California Department of Public Health, "Standard Method for the Testing and Evaluation of Volatile Organic Chemical Emissions from Indoor Sources Using Environmental Chambers," Version 1.2, January 2017 (Emission testing method for California Specification 01350) See California Department of Public Health's website for certification programs and testing labs.		703.1 DOCUMENTATION. Documentation used to show compliance with this code shall include but is not limited to, construction documents, plans, specifications, builder or installer certification, inspection reports, or other methods acceptable to the enforcing agency which demonstrate substantial conformance. When specific documentation or special inspection is necessary to verify compliance, that method of compliance will be specified in the appropriate section or identified applicable checklist.	, from all futur accuracy of a	
	 hhtps://www.cdph.ca.gov/Programs/CCDPHP/DEODC/EHLB/IAQ/Pages/VOC.aspx. 4.504.5 COMPOSITE WOOD PRODUCTS. Hardwood plywood, particleboard and medium density fiberboard composite wood products used on the interior or exterior of the buildings shall meet the requirements for formaldehyde as specified in ARB's Air Toxics Control Measure for Composite Wood (17 CCR 93120 et seq.), 			d assigns verify the	O N N
	 by or before the dates specified in HARD's Air Poxies control include to composite wood (17 Cort 35120 et seq.), 4.504.5.1 Documentation. Verification of compliance with this section shall be provided as requested by the enforcing agency. Documentation shall include at least one of the following: 			intatives an onsibility to	AN
	 Product certifications and specifications. Chain of custody certifications. Product labeled and invoiced as meeting the Composite Wood Products regulation (see CCR, Title 17, Section 93120, et seq.). Exterior grade products marked as meeting the PS-1 or PS-2 standards of the Engineered Wood Association, the Australian AS/NZS 2269, European 636 3S standards, and Canadian CSA 0121, CSA 0151, CSA 0153 and CSA 0325 standards. Other methods acceptable to the enforcing agency. 			ees, agents, represer luce the user's respoi	RD PL
	 4.505 INTERIOR MOISTURE CONTROL 4.505.1 General. Buildings shall meet or exceed the provisions of the <i>California Building Standards Code</i>. 4.505.2 CONCRETE SLAB FOUNDATIONS. Concrete slab foundations required to have a vapor retarder by California Building Code, Chapter 19, or concrete slab-on-ground floors required to have a vapor retarder by the California Residential Code, Chapter 5, shall also comply with this section. 			officers, employees, eliminate or reduce	ANDA
	 4.505.2.1 Capillary break. A capillary break shall be installed in compliance with at least one of the following: 			not not	
	 A 4-inch (101.6 mm) thick base of 1/2 inch (12.7mm) or larger clean aggregate shall be provided with a vapor barrier in direct contact with concrete and a concrete mix design, which will address bleeding, shrinkage, and curling, shall be used. For additional information, see American Concrete Institute, ACI 302.2R-06. Other equivalent methods approved by the enforcing agency. A slab design specified by a licensed design professional. 			ld its building officia Indard plans does I	ACCE
	4.505.3 MOISTURE CONTENT OF BUILDING MATERIALS. Building materials with visible signs of water damage shall not be installed. Wall and floor framing shall not be enclosed when the framing members exceed 19 percent moisture content. Moisture content shall be verified in compliance with the following:			Ventura, and of these stand	
	 Moisture content shall be determined with either a probe-type or contact-type moisture meter.Equivalent moisture verification methods may be approved by the enforcing agency and shall satisfy requirements found in Section 101.8 of this code. Moisture readings shall be taken at a point 2 feet (610 mm) to 4 feet (1219 mm) from the grade stamped end of each piece verified. At least three random moisture readings shall be performed on wall and floor framing with documentation acceptable to the enforcing agency provided at the time of approval to enclose the wall and floor framing. 			e County of s. The use	COUNTY APPRO
	Insulation products which are visibly wet or have a high moisture content shall be replaced or allowed to dry prior to enclosure in wall or floor cavities. Wet-applied insulation products shall follow the manufacturers' drying recommendations prior to enclosure.			harmless, th of these plan	
	4.506 INDOOR AIR QUALITY AND EXHAUST 4.506.1 Bathroom exhaust fans. Each bathroom shall be mechanically ventilated and shall comply with the following:			ld hold ha	
	 Fans shall be ENERGY STAR compliant and be ducted to terminate outside the building. Unless functioning as a component of a whole house ventilation system, fans must be controlled by a humidity control. a. Humidity controls shall be capable of adjustment between a relative humidity range less than or 			elease, waive an resulting from th	SHEET TITLE
	 equal to 50% to a maximum of 80%. A humidity control may utilize manual or automatic means of adjustment. b. A humidity control may be a separate component to the exhaust fan and is not required to be integral (i.e., built-in) 			to r loss	BUILDI
	 Notes: 1. For the purposes of this section, a bathroom is a room which contains a bathtub, shower or tub/shower combination. 2. Lighting integral to bathroom exhaust fans shall comply with the <i>California Energy Code</i>. 			ser agrees economic	DATE: 04/20/2023
	4.507 ENVIRONMENTAL COMFORT 4.507.2 HEATING AND AIR-CONDITIONING SYSTEM DESIGN. Heating and air conditioning systems shall be sized, designed and have their equipment selected using the following methods:			plans, the us / damage or e	SCALE: N/A DRAWN BY: COUNTY OF V
	 The heat loss and heat gain is established according to ANSI/ACCA 2 Manual J - 2011 (Residential Load Calculation), ASHRAE handbooks or other equivalent design software or methods. Duct systems are sized according to ANSI/ACCA 1 Manual D - 2014 (Residential Duct Systems), ASHRAE handbooks or other equivalent design software or methods. Select heating and cooling equipment according to ANSI/ACCA 3 Manual S - 2014 (Residential Equipment Selection), or other equivalent design software or methods. 			these standard pl. , death, property d	APPLICABLE CODE: 2022 V
	Exception: Use of alternate design temperatures necessary to ensure the system functions are acceptable.			By using thes disability, dea	GB2